

Programmable Logic Controller for performance-demanding applications





Discover **Modicon**

Edge control for Industrial IoT

Modicon IIoT-native edge controllers manage complex interfaces across assets and devices or directly into the cloud, with embedded safety and cybersecurity. Modicon provides performance and scalability for a wide range of industrial applications up to high-performance multi-axis machines and high-available redundant processes.

Explore our offer

- Modicon HVAC Controllers
- Modicon PLC
- Modicon Motion Controllers
- Modicon PAC
- Modicon I/O
- Modicon Networking
- Modicon Power Supply
- Modicon Wiring
- Modicon Safety



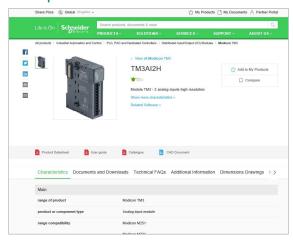


Get technical information about your product



Each commercial reference presented in a catalog contains a hyperlink. Click on it to obtain the technical information of the product:

- Characteristics, Dimensions and drawings, Mounting and clearance,
 Connections and schemas, Performance curves
- Product image, Instruction sheet, User guide, Product certifications, End of life manual



Find your catalog



- With just 3 clicks, you can access the Industrial Automation and Control catalogs, in both English and French
- > Consult digital automation catalogs at Digi-Cat Online



- Up-to-date catalogs
- Embedded product selectors,360° pictures
- · Optimized search by commercial references

Select your training



- > Find the right Training for your needs on our Global website
- > Locate the training center with the selector tool, using this link





General content

WIOGICOII I	11241
Programmatapplications	ole Logic Controller for performance-demanding
ntroduction to	EcoStruxure Machinepage
Selection guid	e: controllers for industrial machines page
Machine auton	nation
Selection guid	e: Modicon™ M241 logic controllers page
Presentatio	n
	ons, key features <i>page 1</i>
- Options f (memory	or Modicon M241 logic controllers card, I/O cartridges, application cartridges, cation modulespage 1
- Embedde	ed communicationpages 12 and 1
- I/O exten	sions with Modicon TM3 expansion modulespage 1
Description	
- M241 cor	ntrollers with 24 I/Opage 1
- M241 cor	ntrollers with 40 I/Opage 1
(Conformity,	tics of M241 logic controllers Environmental characteristics, y characteristics)
References	
	M241 logic controllerspage 1
	dges, Application cartridges
- Separate	parts, software, cordsets
Modicon TN	14 communication modules
Switch Ethe	
- Presenta	tion, description page 1
- Reference	es
Profibus DF	slave module
- Presenta	tion, descriptionpage 1
- Reference	espage 1
Products re	ference index
- index	page 2

To be competitive in today's digital era, machine builders must be innovative. Smart machines, those that are better connected, more flexible, more efficient, and safe, are enabling machine builders to innovate in ways never before possible.

EcoStruxure, Schneider Electric's open, IoT-enabled architecture and platform, offers powerful solutions for the digital era. As part of this, EcoStruxure Machine brings powerful opportunities for machine builders and OEMs, empowering them to offer smart machines and compete in the new, digital era.

EcoStruxure Machine brings together key technologies for product connectivity and edge control on premises, and cloud technologies to provide analytics and digital services.

EcoStruxure Machine helps you bring more innovation and added value to your customers throughout the entire machine life cycle.

Innovation at Every Level for Machines is full systems across three layers:

Connected products

Our connected products for measuring, actuating, device level monitoring, and control adhere to open standards to provide unmatched integration opportunities and flexibility

- Edge Control

We are IIoT-ready with a proven set of tested and validated reference architectures that enable the design of end-to-end open, connected, and interoperable systems based on industry standards. Ethernet and OPC UA facilitates IT/OT convergence meaning machine builders reap benefits from web interfaces and cloud.

- Apps, Analytics & Services

Seamless integration of machines to the IT layer allows the collection and aggregation of data ready for analysis – for machine builders and end users alike this means increased uptime and the ability to find information faster for more efficient operations and maintenance.

These levels are completely integrated from shop floor to top floor. And we have cloud offers and end-to-end cybersecurity wrapped around.

EcoStruxure Machine makes it easier for OEMs/ machine builders to offer their customers smarter machines. The advent of smart machines is driven by the changing needs of end users:

- Evolving workforce
- Reducing costs
- Dynamic markets
- Shorter life cycles
- Prioritizing safety and cybersecurity

EcoStruxure Machine provides one solution for the whole machine life cycle:

- With Smart Design & Engineering the time to market is reduced by up to 30% using our automated engineering and the simulation capabilities
- During Commissioning & Operation of the machine, resources such as energy, material and loss can be improved, and with seamless integration to the IT world efficiency can be improved by up to 40%
- Smart Maintenance & Services reduces the time for corrective actions up to 50%





^{*} The Schneider Electric industrial software business and AVEVA have merged to trade as AVEVA Group plc, a UK listed company. The Schneider Electric and Life is On trademarks are owned by Schneider Electric and are being licensed to AVEVA by Schneider Electric.

Specification

Applications

Modicon M241

Logic controller

For hardwired architectures

Programmable Logic Controller for performance-demanding applications

For performance-demanding applications

Controllers for industrial machines

						robot axes
			The state of the s			
emory		640 KB RAM, 2 MB Flash	64 MB RAM, 128 MB Flash	64 MB RAM, 128 MB Flash	192 MB RAM, 256 MB Flash	128 KB to 256 KB NV RAM, 512 MB DDR2 to 1 GB DDR3L
pply voltage		24 V or 100240 V ∼	24 V $=$ or 100240 V \sim	24 V	24 V	24 V
ommunication fieldbus a etworks	nd Embedded	 EtherNet/IP Adapter Modbus TCP RS 232/RS 485 Serial Line USB mini-B programming port 	 EtherNet/IP Modbus TCP CANopen (master) and SAE J1939 Serial Line USB mini-B programming port 	 EtherNet/IP Modbus TCP CANopen (master) and SAE J1939 Serial Line USB mini-B programming port 	 EtherNet/IP Modbus TCP Sercos III Serial Line USB mini-B programming port 	 EtherNet/IP Sercos III CANopen Profibus Profinet EtherCAT
	OPC Unified Architecture (OPC UA)	-	Server	Server	Server (encrypted)Client (encrypted) (depending on reference)	Server (encrypted)Client (encrypted)
	Optional	■ 1 Serial Line	EthernetProfibus DP	EthernetProfibus DP	Ethernet, EtherNet/IP AdapterCANopen Master	CANopenProfibus DPRT-Ethernet
mbedded I/O	Input types	Up to 40 logic inputs 2 analog inputs	Up to 24 logic inputs	-	4 fast digital inputs	Up to 20 digital inputs Up to 16 touch probe inputs Up to 4 interrupt inputs Up to 2 analog inputs
	Output types	Up to 16 relay outputs Up to 16 tansistor outputs	Up to 16 tansistor outputs	-	4 fast digital outputs	Up to 16 digital outputs Up to 2 analog outputs
nchronized axes		-	-	-	Up to 24 synchronized axes	Up to 130 synchronized axes
onfiguration software		EcoStruxure Machine Expert-Basic	EcoStruxure Machine Expert			
compatible expansion I/O	module ranges					
Consult the catalog)						
	Local I/O	 Modicon TM3 (<u>DIA3ED2140109EN</u>) 	 Modicon TM3 (<u>DIA3ED2140109EN</u>) 	 Modicon TM3 (<u>DIA3ED2140109EN</u>) 	 Modicon TM3 (<u>DIA3ED2140109EN</u>) 	-
	Remote I/O	Modicon TM3 (<u>DIA3ED2140109EN</u>)	 Modicon TM3 (<u>DIA3ED2140109EN</u>) 	 Modicon TM3 (<u>DIA3ED2140109EN</u>) 	Modicon TM3 (<u>DIA3ED2140109EN)</u>	-
	Distributed I/O on Ethernet	Modicon TM3 (<u>DIA3ED2140109EN</u>)	 Modicon TM3 (<u>DIA3ED2140109EN</u>) Modicon TM5 (<u>DIA3ED2131204EN</u>) 	 Modicon TM3 (<u>DIA3ED2140109EN</u>) Modicon TM5 (<u>DIA3ED2131204EN</u>) 	 Modicon TM3 (<u>DIA3ED2140109EN</u>) Modicon TM5 (<u>DIA3ED2131204EN</u>) 	Modicon TM5 (<u>DIA3ED2131204EN</u>)
	Distributed I/O on CANopen	+	Modicon TM3 (<u>DIA3ED2140109EN</u>)	 Modicon TM3 (<u>DIA3ED2140109EN</u>) 	 Modicon TM3 (<u>DIA3ED2140109EN</u>) Modicon TM5 (<u>DIA3ED2131204EN</u>) Modicon TM7 (<u>DIA3ED2140405EN</u>) 	 Modicon TM3 (<u>DIA3ED2140109EN</u>) Modicon TM5 (<u>DIA3ED2131204EN</u>) Modicon TM7 (<u>DIA3ED2140405EN</u>)
	Distributed I/O on Sercos	-	-	-	 Modicon TM5 (<u>DIA3ED2131204EN</u>) 	Modicon TM5 (DIA3ED2131204EN)
	Distributed I/O on Modbus Serial Line	Modicon TM3 (DIA3ED2140109EN)	 Modicon TM3 (<u>DIA3ED2140109EN</u>) 	 Modicon TM3 (<u>DIA3ED2140109EN</u>) 	 Modicon TM3 (<u>DIA3ED2140109EN</u>) 	-
	Safety I/O	Modicon TM3 (DIA3ED2140109EN)	Modicon TM3 (<u>DIA3ED2140109EN</u>)	Modicon TM3 (DIA3ED2140109EN)	 Modicon TM3 (DIA3ED2140109EN) Modicon TM5 (DIA3ED2131204EN) Modicon TM7 (DIA3ED2140405EN) 	Modicon TM5 (DIA3ED2131204EN)Modicon TM7 (DIA3ED2140405EN)
ontroller range		Modicon M221/M221 Book	Modicon M241	Modicon M251	Modicon M262	PacDrive LMC Eco, LMC Pro2
ore details on our websit	te Consult the catalogs	<u>DIA3ED2140106EN</u>	<u>DIA3ED2140107EN</u>	<u>DIA3ED2140108EN</u>	<u>DIA3ED2180503EN</u>	<u>DIA7ED2160303EN</u>
	Try the configuration tool	Modicon PLC configurator 1	Select your architecture of contractUsage and application	ontroller and I/O by DT (Protocols, WeB and communication services)		

For modular and distributed architectures

Logic/motion controller

IIoT ready for performance machines

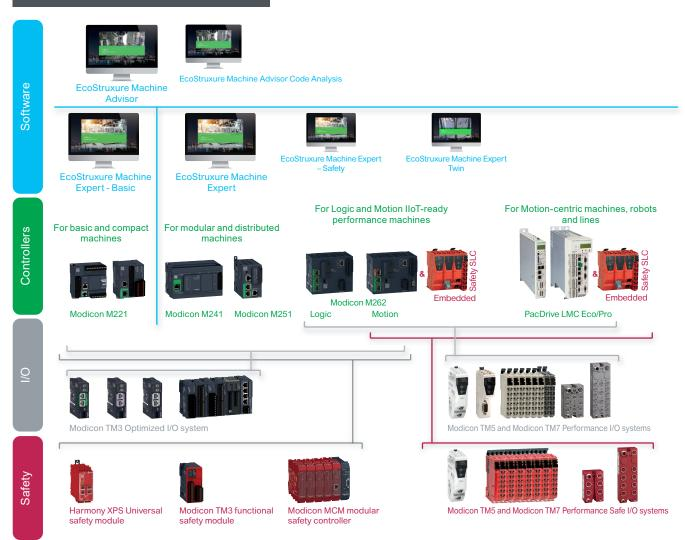
Motion controller

For automating machines/lines with 0 - 130 servo or

Programmable Logic Controller for performancedemanding applications

Machine Automation

Machine Automation



Machine control

The scalability and consistency of I/O ranges allow you to select the right offer depending on your needs

Embedded Safety provides holistic solutions to Modicon M262 and PacDrive 3 LMC controllers, increasing overall safety demand in Machine Automation

All of those devices are managed within a single software, **EcoStruxure Machine Expert**, a powerful and collaborative engineering environment

- > From basic to motion- and robot-centric machines with the PacDrive 3 offer, Modicon controllers and solutions bring a consistent and scalable response to achieving flexibility, performance, productivity and digitization.
- > Modicon TM3 Optimized I/O system for more compact and modular machines
- Modicon TM5 for more performance-demanding machines, with Modicon TM7 for harsh environments: Both Performance I/O ranges (Modicon TM5 and Modicon TM7) allow safety functions to be implemented using Modicon TM5CSLC safety logic controller
- > Harmony XPS Universal safety modules cover a wide range of safety functions, suitable for small applications with 4-5 safety functions, with diagnostic information provided to controllers via a single wire connection
- Modicon TM3 safety functional modules are suitable for small applications covering E-Stop functions and diagnostics via TM3 I/O bus
- Modicon MCM modular safety controllers are suitable for medium size applications with up to 64 dual channel safety functions and diagnostics via Modbus TCP, Modbus RTU, EtherNet/IP, CANopen, EtherCAT and Profibus
- EcoStruxure Machine Expert Safety: an optional addon for programming safety logic controllers
- EcoStruxure Machine Expert Basic: a software for programming Modicon M221 logic controllers, an intuitive standalone environment accessible to basic skilled technicians
- EcoStruxure Machine Advisor: a cloud-based services platform designed for machine builders to track machines in operation worldwide, monitor performance data and resolve exceptional events, while reducing support costs by up to 50%

Programmable Logic Controller for performancedemanding applications

Machine Automation

Machine Automation

Comprehensive Schneider offers for machine builders

> Lexium servo drives, motors and robotics are designed to control applications ranging from a single independent axis up to high-performance synchronized multi-axis machines requiring high-speed and precise positioning and movements











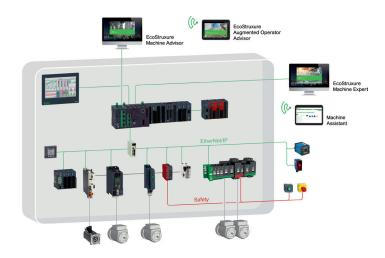
Multi carrier systems

Robotics Integrated drives

Servo Drives & Motors

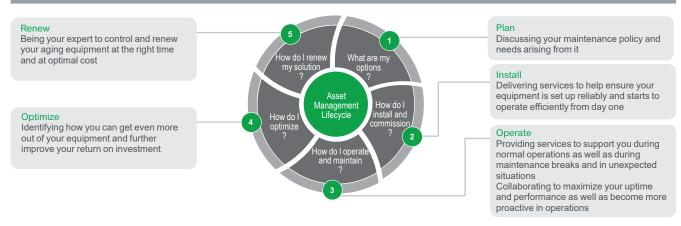
Steppers Drives & Motors

> The Lexium offer is designed for a broad range of motion-centric machines in applications such as Packaging, Material Handling, <a href="Material Handli



Schneider Electric has developed Tested Validated & Documented Architectures (TVDA) applicable for generic machine control applications as well as for dedicated segment applications such as Packaging, Material Working, Material Handling, Hoisting, Pumping, or generic Machine Control applications

Choose Schneider Electric to help secure your investment and benefit from worldwide services at every step of your project



- > From planning and inception to modernization, we help ensure optimal technical and business performance. Our field service engineers combine 30+ years of manufacturer-level experience with the latest technology to bring innovation to every level of our offer and every step of your project.
- > Our machine control dedicated services empower you to maximize your business infrastructure and face increasingly stringent demands on productivity, safety, equipment availability and performance optimization.

Modicon M241 Programmable Logic Controller for performance-demanding applications

	with embedded Ethernet port, CANopen port and serial links	TM241CEC24R	TM241CEC24T	TM241CEC24U	-	-	-						
	with embedded Ethernet port and serial links	TM241CE24R	TM241CE24T	TM241CE24U	TM241CE40R	TM241CE40T	TM241CE40U						
ontroller type	with serial links	TM241C24R	TM241C24T	TM241C24U	TM241C40R	TM241C40T	TM241C40U						
oftware programn	ning	With EcoStruxure Machine Expert, consu	It catalog Ref. DIA3ED2180701EN		With EcoStruxure Machine Expert, consult catalog Ref. DIA3ED2180701EN								
Mounting on □r symmetrical rail or panel				Mounting on ¬r symmetrical rail or panel									
	■ Communication modules □ 1 Ethernet port Modicon TM4 module with switch function and 4 embedded ports □ 1 Modicon TM4 module for slave Profibus DP link				□ 1 Ethernet port Modicon TM4 module with switch function and 4 embedded ports □ 1 Modicon TM4 module for slave Profibus DP link								
		1 slot for cartridge on the controller			2 slots for cartridge on the controller								
ptions	■ Cartridges	 3 analog I/O expansion cartridges: with 2 voltage/current analog inputs with 2 inputs for temperature probes with 2 voltage/current analog output 2 application cartridges: for control of hoisting applications for control of packaging applications 	s S		□ 3 analog I/O expansion cartridges: - with 2 voltage/current analog inputs - with 2 inputs for temperature probes - with 2 voltage/current analog outputs □ 2 application cartridges: - for control of hoisting applications - for control of packaging applications								
	Position control	4 high-speed position control outputs, 100 □ pulse train (PTO) P/D, CW and CCW, 1 □ pulse width modulation (PWM) □ frequency generator (FG)) kHz frequency and 4 transistor standard 00 kHz frequency	position control outputs, 1 kHz frequency:	4 high-speed position control outputs, 100 kHz frequency and 4 transistor standard position control outputs, 1 kHz frequency: pulse train (PTO) P/D, CW and CCW, 100 kHz frequency pulse width modulation (PWM) frequency generator (FG)								
	Counting	8 high-speed counter (HSC) inputs, 200 k	· · ·	• • •	8 high-speed counter (HSC) inputs, 200 kHz frequen								
unction	Control	PID			PID								
	Serial link	2 serial link ports: □ 1 SL1 port (RJ 45), RS 232/RS 485 wit □ 1 SL2 port (screw terminal block), RS 4			2 serial link ports: □ 1 SL1 port (RJ 45), RS 232/RS 485 with +5 V supply □ 1 SL2 port (screw terminal block), RS 485								
	CANopen link	On TM241CEC24e controllers: 1 port for CANopen fieldbus (1 screw terminal block) with CANopen Master and SAE J1939 Request Manager protocols				-							
		 Services: firmware update, data excha FTP file transfer, FTP Client/Server, SNM programming, downloading, monitoring, 	nge - NGVL and IEC VAR ACCESS, WEB P Client/Server V1 & V2, SQL Client, Ema SNTP Client, DNS Client.	Server, MIB2 SNMP network management, il library, DHCP Client dynamic configuration, rNet/IP Scanner Manager, email sending and	n, SNMP Client/Server V1 & V2, SQL Client, Email library, DHCP Client dynamic configuration, programming, downloading, monitoring, SNTP Client, DNS Client, DNS Client, Email library, DHCP Client dynamic configuration, programming, downloading, monitoring, SNTP Client, DNS Client, DNS Client, Email library, DHCP Client dynamic configuration, programming, downloading, monitoring, SNTP Client, DNS Client, DNS Client, Email library, DHCP Client dynamic configuration, programming, downloading, monitoring, SNTP Client, DNS								
mbedded ommunication	Ethernet link	 □ Possible use of Modicon TM2 expansion 1 Ethernet port on TM241CE24• and TM2 □ Protocols: Modbus TCP Client/Server, 	241CEC24e controllers: slave Modbus TCP, EtherNet/IP Adapter/0	Originator, OPC UA Server (1).	□ Possible use of Modicon TM2 expansion modules 1 Ethernet port on TM241CE40 controllers: □ Protocols: Modbus TCP Client/Server, slave Mod		Server (1).						
O expansion		☐ 7 Modicon TM3 expansion modules☐ 14 Modicon TM3 expansion modules with the control of the con		nsmitter and receiver)	☐ 7 Modicon TM3 expansion modules☐ 14 Modicon TM3 expansion modules with the use		r)						
	Connection of logic inputs/outputs	high-speed outputs and 6 relay outputs On removable screw terminal block	high-speed outputs	high-speed outputs	outputs and 12 relay outputs On removable screw terminal block	inc. 4 high-speed outputs	inc. 4 high-speed outputs						
	□ No. and type of outputs	high-speed inputs 10 outputs: with 4 source transistor	high-speed inputs 10 source transistor outputs, inc. 4	high-speed inputs 10 sink transistor outputs, inc. 4	24 sink/source 24 V inputs inc. 8 high-speed inputs 16 outputs: with 4 source transistor high-speed	24 sink/source 24 V == inputs inc. 8 high-speed inputs 16 source transistor outputs	24 sink/source 24 V inputs inc. 8 high-speed inputs 16 sink transistor outputs						
nputs/outputs	■ Logic inputs/outputs □ No. and type of inputs	24 logic inputs/outputs 14 sink/source 24 V inputs, inc. 8	14 sink/source 24 V inputs, inc. 8	14 sink/source 24 V inputs. inc. 8	40 logic inputs/outputs								
Supply voltage		100-240 V \sim	24 V		100-240 V ∼ 24 V 								
		The state of the s	The state of the s	The state of the s	The state of the s	The state of the s	The state of the s						
		Control of control loops			Control of control loops								

(1) OPC UA function which can be activated on request.

Programmable Logic Controller for performancedemanding applications

General presentation



M241 logic controller with 24 I/O



M241 logic controller with 40 I/O







QRcode for access to the TM241CEC24R logic controller



EcoStruxure Machine Expert software

Presentation

Applications

Modicon M241 logic controllers are designed for high-performance compact machines incorporating speed and position control functions.

They have an embedded Ethernet port offering FTP Client/Server, Web Server and SQL Client and OPC UA Server services, meaning they can easily be integrated in control system architectures for remote monitoring and maintenance of machines by means of applications for smartphones, tablets and PCs.

- The wealth of embedded functions minimizes the cost of the machine:
 - Functions embedded in the controller: Modbus serial link, USB port dedicated to programming, Ethernet I/O Scanner, CANopen and SAE J1939 fieldbus for distributed architectures and advanced position control functions (high-speed counters and pulse train outputs for controlling servo motors.
 - Functions embedded in Modicon TM3 extensions (1): functional safety modules, motor-starter control module and remote expansion system.
 - Functions embedded in Modicon TM4 communication modules.
- The processing power and the memory size of M241 controllers are ideal for targeting high-performance applications.
- Its programming software is powerful and intuitive, making it quick to create applications.

Main functions

M241 logic controllers come in 2 formats (w x h x d):

- □ controllers with 24 I/O: 150 x 90 x 95 mm (5.90 x 3.54 x 3.74 in.)
- □ controllers with 40 I/O: 190 x 90 x 95 mm (7.48 x 3.54 x 3.74 in.)
- Inputs and outputs embedded in M241 controllers are connected on removable screw terminal blocks, supplied with the controllers.
- □ A Run/Stop switch is available on every M241 controller.
- A slot for an industrial SD memory card (Secure Digital card) is available on every M241 controller.

A slot integrated in every M241 controller can take up to 2 cartridges of the following types:

- ☐ Analog input or output expansion cartridges
- Application cartridges: hoisting or packaging

Every M241 logic controller has a QR code for direct access to its technical documentation.

Embedded communication

M241 logic controllers incorporate up to 5 communication ports:

- ☐ Ethernet with embedded Web server function
- □ CANopen: CANopen (master) and SAE J1939 (Request Manager)
- □ 2 serial links
- □ USB mini-B programming port

Embedded functions

- □ PID control
- 8 high-speed counter (HSC) inputs, 200 kHz frequency and 6 to 8 standard counter inputs, 1 kHz frequency
- 4 high-speed position control outputs, 100 kHz frequency and 4 standard position control outputs, 1 kHz frequency for:
 - pulse train (PTO) P/D, CW and CCW
 - pulse width modulation (PWM)
 - frequency generator (FG)
- 4 PTO/HSC configurable expert channels and up to 14 or 16 single HSC channels depending on the chosen configuration and the controller type (for more details, see the user guide for Modicon M241 logic controllers)

Processing power

- □ DualCore processor
- □ RAM: 64 MB
- □ Flash memory: 128 MB
- □ Program: 128 K Boolean instructions

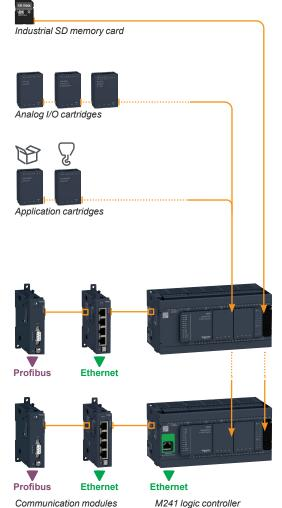
Programming

Modicon M241 logic controllers are programmed with EcoStruxure Machine Expert, consult catalog DIA3ED2180701EN.

- (1) Consult catalog Ref. DIA3ED2140109EN.
- (2) Consut le catalog Ref. <u>DIA3ED2180701EN</u>.

Programmable Logic Controller for performancedemanding applications

Options for Modicon M241 controllers



Options for Modicon M241 controllers

Memory card

The TMASD1 industrial SD memory card, 256 MB capacity, is available for:

- backing up and transferring applications
- □ data logging
- □ firmware updates

Cartridges for Modicon M241 controller

Up to 2 cartridges (depending on controller model) can be inserted on the M241 controller front panel without increasing its dimensions.

■ I/O cartridges

Three input or output cartridges are available:

- TMC4Al2 cartridge for 2 analog inputs which can be configured as voltage or current
- TMC4AQ2 cartridge for 2 analog outputs which can be configured as voltage or current
- □ TMC4TI2 cartridge for 2 inputs which can be configured for temperature probes
- Application cartridges

2 cartridges are available:

□ The TMC4HOIS01 Hoisting application cartridge has 2 dedicated analog inputs for control of a load cell.

The **TMC4PACK01** Packaging application cartridge has 2 analog inputs dedicated to temperature control on packaging machines.

Use of an Application cartridge provides direct access to Application Function Blocks via EcoStruxure Machine Expert software.

Communication modules (1)

2 communication module models are dedicated to Modicon M241 logic controllers:

- ☐ The **TM4ES4** Ethernet switch module:
 - provides an Ethernet connection with 4 ports on controllers without embedded Ethernet
 - provides a second Ethernet connection with 4 ports on controllers with embedded Ethernet (except on TM241CEC24•)
- ☐ The **TM4PDPS1** Profibus DP slave module

Modicon TM4 communication modules are assembled by simple interlocking on the left-hand side of the controllers and a bus expansion connector is used to distribute data and the power supply.

Up to 3 communication modules can be added on the left of M241 logic controllers. See page 18.

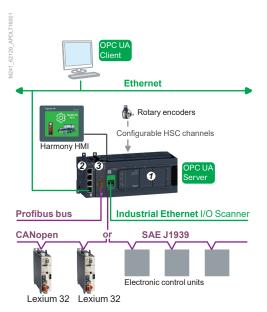
⁽¹⁾ For rules for combining Modicon TM4 communication modules and Modicon M241 logic controllers, see page 18.

Programmable Logic Controller for performancedemanding applications

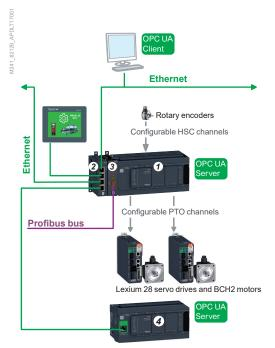
Embedded communication

ODVA





- 1 Embedded Ethernet on TM241CE... controllers
- 2 TM4ES4 (Ethernet) communication module
- 3 TM4PDSP1 (Profibus bus) communication module



- 1 TM241C24.e/TM241C40.e controllers
- 2 TM4ES4 (Ethernet) communication module
- 3 TM4PDSP1 (Profibus bus) communication module
- 4 TM241CE••• controllers (with embedded Ethernet)

Embedded communication

M241 logic controllers have up to 5 embedded communication ports:

- 2 serial links: SL1 (RJ 45) and SL2 (screw terminal block) and a programming port (USB mini-B) on each controller.
- An Ethernet port (RJ 45) or an Ethernet port (RJ 45) and a CANopen port depending on the controller model.

Communication on Ethernet network

TM241CE••• controllers have an embedded RJ 45 Ethernet port (10/100 Mbps, MDI/MDIX) with Modbus TCP Client/Server, EtherNet/IP Adapter/Originator, I/O Scanner, UDP, TCP, SQL Client, SNMP Client/Server V1 and V2, OPC UA Server, SNTP Client, DNS Client and EcoStruxure Machine protocols.

- □ Every M241 controller has an embedded web server and FTP Client/Server server. As well as the default address based on the MAC address, a controller IP address can be assigned via a DHCP server or via a BOOTP server.
- The Ethernet port also offers the same uploading, updating and debugging functions as the programming port (USB mini-B) when the controller is supplied with power.
- □ A firewall is used to filter the IP addresses that are authorized to access the controller and to lock each communication protocol.
- □ The embedded Ethernet port is optimized for connecting field devices (variable speed drives, distributed I/O, etc.), RJ 45 type, with EtherNet/IP Scanner, Modbus TCP I/O Scanner, EtherNet Modbus TCP Client/Server, EtherNet/IP Originator and Adapter, UDP, TCP, SNMP Client/Server V1 and V2, OPC UA Server, SNTP Client, DNS Client and EcoStruxure Machine services.
 - EtherNet/IP Scanner can be used to connect up to 16 slave devices managed by the controller in 10 ms (1024 input words + 1024 output words).
 - Modbus TCP I/O Scanner can be used to connect up to 64 slave devices managed by the controller in 64 ms.
- □ On TM241CE●●● controllers an optional second Ethernet link is possible by using the TM4ES4 module optimized for "Machine" or "Factory" network connection (4 RJ 45 connectors).

Connection cables and accessories for Ethernet network: please consult our catalog DIA3ED2160105EN.

Communication on CANopen

TM241CEC24• controllers have an embedded CANopen port for master CANopen communication.

The link can be configured between 20 Kbps and 1 Mbps and supports up to 63 slaves.

- Architectures based on CANopen are used to distribute I/O modules as close to the sensors and actuators as possible, thus reducing wiring costs and times, and to communicate with different devices such as variable speed drives, servo drives, etc.
- The CANopen configurator is integrated in the EcoStruxure Machine Expert software and can also be used to import standard description files in EDS format.

CANopen connection cables and accessories: please consult our catalog ref. DIA3ED2160104EN.

Communication on SAE J1939 network

The SAE J1939 protocol is available on the CANopen port of TM241CEC24● logic controllers.

The SAE J1939 protocol is mainly used in the commercial vehicles sector to communicate with the various electronic control units embedded in the same vehicle such as the engine, transmission, braking system, retarder and dashboard, etc.

Programmable Logic Controller for performancedemanding applications

Embedded communication

Communication via modem and router

Embedded communication

Serial links

Every M241 controller has 2 embedded serial links.

- □ The SL1 serial link can be configured as RS 232 or RS 485. In addition, a 5 V/200 mA voltage is available on the RJ 45 connector, which can therefore power a Harmony STO or STU HMI or the TCSWAAC13FB Bluetooth® communication adapter, or other devices.
- □ The SL2 serial link is configured as RS 485.

These 2 links incorporate the 2 most commonly used protocols on the market:

- Master or Slave Modbus ASCII/RTU
- Character string (ASCII)

Connection cables and accessories for serial link: please consult our catalog DIA3ED2160106EN.

Programming port with power off charging function

The programming port, equipped with a USB mini-B connector, is embedded in every M241 controller; it is dedicated to communication with a PC equipped with EcoStruxure Machine Expert software for:

- □ programming
- □ debugging
- □ maintenance

In addition, it offers the ability to load an application program or update the firmware without the controller being powered by another source.

Communication via modem and router

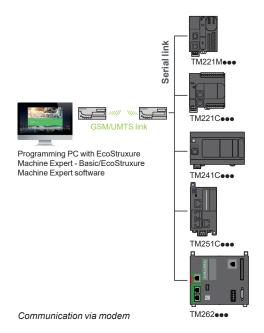
The communication via modem and router offer is dedicated to the following applications:

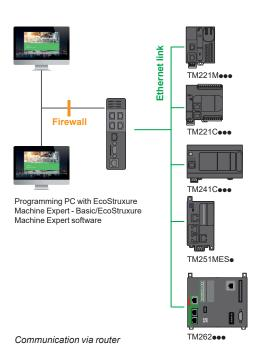
- Synchronization between remote machines; direct data exchange between controllers.
- Remote maintenance; access to the controller via the EcoStruxure Machine Expert programming software.
- Remote control and monitoring of machines; receipt of information and sending commands on GSM/UMTS phone (1).

This offer comprises a Schneider Electric modem, GSM/UMTS modem and a VPN router made by eWon.

For modem and router, please consult our website www.schneider-electric.com

(1) Global System Mobile (2G)/Universal Mobile Telecommunications System (3G).





Programmable Logic Controller for performancedemanding applications

I/O expansion with Modicon TM3 expansion modules

I/O expansion with Modicon TM3 modules

Modicon TM3 expansion modules

The capacity of M241 logic controllers can be enhanced with the Modicon TM3 expansion module offer:

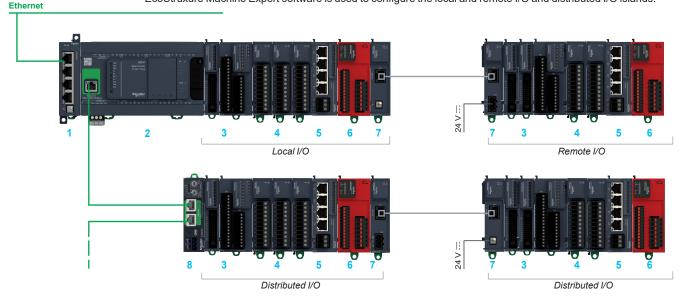
- □ Digital I/O modules which can be used to create configurations with up to 488 digital I/O. These modules are available with the same connections as the controllers.
- Analog I/O modules which can be used to create configurations with up to 112 analog I/O (4 additional analog I/O could be added by cartridges) are designed to receive, amongst other things, position, temperature, and speed sensor signals. They are also capable of controlling variable speed drives or any other device equipped with a current or voltage input.
- □ Expert modules for controlling TeSys motor starters which simplify wiring up the control section due to connection with RJ 45 cables.
- □ Functional safety modules which simplify wiring and can be configured in the EcoStruxure Machine Expert software.

In addition, the TM3 expansion system is flexible due to the possibility of remotely locating some of the TM3 modules in the enclosure or another cabinet, up to 5 meters (16.404 ft) away, using a bus expansion system.

The Modicon TM3 expansion system is common to the ranges of Modicon M221, M241 and M251 logic controllers, and Modicon M262 Logic/Motion controller, meaning that the controller model can be upgraded without changing expansion module.

I/O configuration

EcoStruxure Machine Expert software is used to configure the local and remote I/O and distributed I/O islands.



- 1 TM4ES4 Ethernet switch communication module
- 2 Modicon TM241CE●● logic controller
- 3 Digital I/O modules
- 4 Analog I/O modules
- 5 Expert module for controlling TeSys motor starters
- 6 Functional safety modules
- 7 Bus expansion modules (transmitter and receiver) and bus expansion cable
- 8 TM3BC bus coupler module

Local I/O

Maximum configuration: 7 Modicon TM3 expansion modules associated with a Modicon M241 logic controller.

Remote I/C

Maximum configuration: 14 Modicon TM3 expansion modules (7 local modules + 7 remote modules) with Modicon TM3 bus expansion modules (transmitter module and receiver module).

The transmitter and receiver bus expansion modules can be used to:

- □ increase the number of expansion modules that can be connected to a Modicon M241 logic controller from 7 to 14.
- $\hfill \Box$ locate Modicon TM3 expansion modules remotely, up to 5 m (16.40 ft) away

The transmitter module and receiver module are physically connected by a bus expansion cable, reference **ACTPC6FULS••WE**, or any other Cat 5E, F/UT cable up to 5 m (16.40 ft).

Distributed I/O configuration

The Modicon TM3BC bus coupler module is used to create distributed I/O islands on the Ethernet network.

- ☐ The bus coupler module is connected via an isolated RJ45/RJ45 cable.
- Maximum configuration: 14 Modicon TM3 expansion modules (7 modules + 7 modules) with the Modicon TM3 bus expansion system (transmitter module and receiver module).



Programmable Logic Controller for performancedemanding applications

M241 controllers with 24 I/O

M241 controllers with 40 I/O

Description

M241 controllers

- 2 On TM241CEC24• controllers: a connector for linking to the CANopen and SAE J1939 machine bus (screw terminal block).
- 3 On TM241CE••• controllers: RJ 45 connector for Ethernet network connection, with exchange and activity speed LED indicator.
- 4 TM4 bus connector: communication bus for linking to TM4••• communication modules.
- 5 QR code for access to the controller technical documentation.
- 6 SL1 serial link port (RS 232 or RS 485): RJ 45 connector.
- 7 SL2 serial link port (RS 485): screw terminal block.
- 8 Connection of 24 V == logic inputs: removable screw terminal blocks (1).
- 9 LED display block showing:
 - the status of the controller and its components (battery, industrial SD memory card)
- the status of the embedded communication ports (CAN, serial links, Ethernet)
- the status of the embedded I/O
- 10 TM3 bus connector for linking to a Modicon TM3 expansion module.

Behind the removable cover: 11, 12, 13, 14, 15

- 11 Run/Stop switch.
- 12 Slot for the industrial SD memory card.
- 13 Backup battery slot.
- 14 A USB mini-B connector for a programming terminal.
- 15 Slot(s) for I/O cartridge(s) or application cartridge(s):
 - one slot on TM241Ce24
 - two slots on TM241C•40
- 16 Clip for locking on ur symmetrical rail.
- 17 Connection of relay/transistor logic outputs: on removable screw terminal blocks (1).

(1) Removable terminal blocks equipped with screw terminals. Terminal blocks supplied with controller.

Characteristics of M241 logic controllers

Conformity

- Certifications
- □ C€, cULus Listing Mark, C-Tick, EAC, LR, ABS, DNV and GL, cULus Haz. Loc. approval
- □ ODVA and Achilles.

■ Standards

- AC Power input M241 controllers: IEC/EN 61131-2 (Edition 2 2007), UL/CSA 61010-2-201, ANSI/ISA 12.12.01, CSA C22.2 No. 213, and IACS E10.
- DC Power input M241 controllers: IEC/EN 61131-2 (Edition 2 2007), UL 508, ANSI/ISA 12.12.01, CSA C22.2 No. 213, No. 142, and IACS E10

Environmental characteristics

- □ Ambient operating temperature: 10...+ 55°C (+14...+ 131°F)
- □ Storage temperature: 40...+ 70°C (- 40...+ 158°F)
- □ Relative humidity: 5...95% (non-condensing)

Operating altitude:

- □ 0...2,000 m (0...6,562 ft): complete specification for temperature and exposure
- □ 2,000...4,000 m (6,562...13,123 ft):
- temperature derating: 1°C/400 m (1.8°F/1,312 ft)
- insulation losses: 150 V==/1,000 m (150 V==/3,280 ft)
- ☐ Storage altitude: 0...3,000 m (0...9,842 ft)
- □ Immunity to mechanical stress:
 - For 1131: 5...8.4 Hz (amplitude 3.5 mm/0.14 in.); 8.4...150 Hz (acceleration 1 g)
 - For merchant navy: 5...13.2 Hz (amplitude 1.0 mm/0.04 in.); 13.2...100 Hz (acceleration 0.7 g)

Supply characteristics

2 power supply types are available depending on the M241 controller model: 24 V $\stackrel{--}{--}$ or 100-240 V \sim 50/60 Hz.

- \Box Voltage limit (including ripple): 19.2...28.8 V = ... /85...264 V \sim
- □ Immunity to micro-cuts (class PS-2): 10 ms
- □ Max. consumption: 45 W

References

Modicon M241

Programmable Logic Controller for performancedemanding applications

M241 logic controllers, options



TM241C24R



TM241C40R



TM241CEC24U



TM241CE24R



TM241CE40T



TM241CE40U





TMC4TI2



TMC4HOIS01 TMC4PACK01



TMASD1

	241 logic cont		Employed also		marta (O)	Deference	Maint	
inputs/ outputs	Logic inputs	Logic outputs	Ethernet (RJ 45)	CANopen (screw terminal block): CANopen/ SAE J1939	Serial links (RJ 45 and screw terminal block)	Reference	Weight kg <i>Ib</i>	
100-240	V ∼ power sup	pply						
24 inputs/ outputs	14 sink/source 24 V ===	10 outputs: with 4 source transistor high-speed outputs	_	_	1+1	TM241C24R	0.530 1.168	
	inputs, inc. 8 high-speed inputs	and 6 relay outputs	1	_	1+1	TM241CE24R	0.530 1.168	
			1	1	1+1	TM241CEC24R	0.530 1.168	
40 inputs/ outputs	24 x 24 V == inputs, inc.	16 outputs: with 4 source transistor high-speed outputs	_	_	1 + 1	TM241C40R	0.620 1.367	
8 high-speed inputs		and 12 relay outputs	1	-	1+1	TM241CE40R	0.620 1.367	
■ 24 V	power supply							
24 inputs/ outputs	14 sink/source 24 V == inputs, inc. 8 high-speed inputs	10 source transistor outputs, inc. 4 high-speed outputs		_	1 + 1	TM241C24T	0.530 1.168	
			1	_	1 + 1	TM241CE24T	0.530 1.168	
			1	1	1+1	TM241CEC24T	0.530 1.168	
	14 sink/source 24 V === inputs, inc. 8 high-speed inputs	10 sink transistor outputs, inc.	_	_	1+1	TM241C24U	0.530 1.168	
		4 high-speed outputs	1	_	1+1	TM241CE24U	0.530 1.168	
			1	1	1+1	TM241CEC24U	0.530 1.168	
40 inputs/ outputs	24 sink/source 24 V ==	16 source transistor outputs, inc.	-	_	1+1	TM241C40T	0.620 1.367	
	inputs, inc. 8 high-speed inputs 24 sink/source 24 V ==	4 high-speed outputs	1		1+1	TM241CE40T	0.620 1.367	
		16 sink transistor outputs inc.	-	_	1+1	TM241C40U	0.620 1.367	
	inputs, inc. 8 high-speed inputs	4 high-speed outputs	1	_	1+1	TM241CE40U	0.620 1.367	
		11 logic controllers						
Designation		Description				Reference	Weight kg <i>Ib</i>	
I/O cartridges	•	2 analog inputs (12-bit - 010 V voltage - 020 mA/420 Screw terminal version	mA current	nfigurable as:		TMC4AI2	0.025 0.055	
		2 analog outputs (12-b - 010 V voltage - 020 mA/420 Screw terminal version	mA current	onfigurable as:		TMC4AQ2	0.025 0.055	
		2 inputs (14-bit resolut TC temperature probe	s	ole for RTD,		TMC4TI2	0.025 0.055	

(1) M241 controllers are supplied with:

Cartridges for specific

Industrial SD memory card

application

removable terminal blocks (screw terminals) for connecting the I/O at intervals of 3.81 mm (0.15 in.)
 a removable terminal block for connecting the power supply at intervals of 5.08 mm (0.2 in.)

Application backup and program transfer

Packaging application: 2 analog inputs

Hoisting application: 2 analog inputs for a load cell

TMC4HOIS01

TMC4PACK01

TMASD1

0.025

0.025

0.055

0.004

0.009

- a button cell backup battery (BR2032)
 (2) Every M241 logic controller has an embedded USB mini-B programming port.

Screw terminal version

Screw terminal version

Screw terminal version

Capacity: 256 MB

Programmable Logic Controller for performance-demanding applications

Options, separate parts, programming software, connection cables

References			
Replacement parts			
Designation	Description	Unit reference	Weight kg <i>lb</i>
Set of connectors for connecting the I/O	Removable connectors with screw terminals: 8 different connectors for equipping an M241 logic controller (1 x SL2, 6 x I/O, 1 x CANopen)	TMAT4CSET	0.127 <i>0.280</i>
Set of power supply terminal blocks	8 removable terminal blocks with screw terminals	TMAT2PSET	0.127 0.280
Backup battery	The battery supplied with each controller is not available as a so catalog. If a replacement part is needed, only use a Panasonic		neider



Programming software										
Designation	Use	Jse								
EcoStruxure Machine Expert software	For M241 logic controllers	For M241 logic controllers								
Expansion modules										
Designation	Use	Use								
Modicon TM3 expansion modules	For M241 logic controllers	For M241 logic controllers								
Communication modules										
Designation	Use	Use								
Modicon TM4 communication modules	Ethernet port module, slave	e Profibus DP module		See page 19						
Connection cables										
Designation	Use from	to	Length	Reference	Weight kg <i>lb</i>					
Programming cables	PC USB port	USB mini-B port on M221, M241, M251 and M258 controllers	3 m (0.98 ft)	TCSXCNAMUM3P (1)	0.065 <i>0.143</i>					
			1.8 m (5.90 ft)	BMXXCAUSBH018	0.065 <i>0.14</i> 3					

⁽¹⁾ Unshielded, non-grounded cable. Only for use on temporary connections. For permanent connections, use cable reference BMXXCAUSBH018.

Programmable Logic Controller for performancedemanding applications

Modicon TM4 communication modules

Presentation

Applications

The Modicon TM4 communication module offer is dedicated to Modicon M241 and Modicon M251 logic controllers, increasing the options for connection.

Two communication module models are available:

- □ The TM4ES4 Ethernet switch module, offering an Ethernet connection with 4 ports
- ☐ The TM4PDPS1 Profibus DP slave module

■ Ethernet switch module

The TM4ES4 module is a 4-port Ethernet interface (10/100 Mbps, MDI/MDIX) with the following protocols: Ethernet Modbus TCP Client/Server, Ethernet/IP Adapter, UDP, TCP, SNMP, OPC UA Server and EcoStruxure Machine.

- □ The TM4ES4 module is ready for use as soon as it is connected to the communication bus of M241 and M251 controllers.
- ☐ This module is used to add the Ethernet function to TM241C24● and TM241C40● controllers without an embedded Ethernet port, while offering an additional Ethernet switch function.
- □ Connected on controllers with embedded Ethernet port type TM241CE24••• or TM241CE40•••, it can constitute a second Ethernet link for the "Machine" or "Factory" network.
- □ Connected on controllers with an embedded Ethernet port type TM241CE●●● or on a TM251MES● controller, it can also constitute an autonomous switch with four ports: communication between the TM4ES4 module and the Modicon M241 and M251 controllers is not automatically enabled by the bus connector.

■ Slave Profibus DP module

The TM4PDPS1 communication module can be used to configure a slave connection on the Profibus DP bus.

Rules for combination

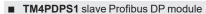
Up to 3 communication modules (in total) can be added on the left of M241 and M251 logic controllers, in order to increase their options for connection to the Ethernet and Profibus networks.

- □ TM241C24●●, TM241C40●●, TM241CE24●● and TM241CE40●● controllers can all be provided with a TM4ES4 module with the Ethernet port function and 2 TM4ES4 modules with the autonomous switch function while complying with the maximum number of 3 TM4 modules in total.
- ☐ TM241CEC24● and TM251●●● controllers can be provided with 3 TM4ES4 modules with the autonomous switch function while complying with the maximum number of 3 TM4 modules in total.
- □ TM4 communication modules are assembled by simply clipping them onto the left-hand side of M241 and M251 controllers, and a bus expansion connector is used to distribute data and power.



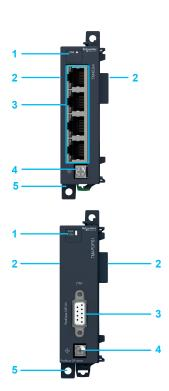
■ TM4ES4 Ethernet switch module

- 1 Power on LED indicator.
- 2 Bus connector (1 on each side).
- 3 4 RJ 45 connectors for Ethernet network, with exchange and activity speed LED indicator.
- 4 Screw terminal for the functional ground (FG) connection.
- 5 Locking clip on ∟r symmetrical rail.



- 1 Power on LED indicator.
- 2 Bus connector (1 on each side).
- 3 9-way SUB-D connector for connection to the Profibus DP bus.
- 4 Screw terminal for the functional ground (FG) connection.
- 5 Locking clip on ∟r symmetrical rail.





Programmable Logic Controller for performancedemanding applications

Modicon TM4 communication modules

References				
D	Options for M251 logic	controllers		
A second	Designation	Description	Reference	Weight kg <i>lb</i>
ebrau.	Communication modules	Ethernet switch module with switch function and 4 embedded ports Equipped with 4 RJ 45 connectors (10/100 Mbps, MDI/MDIX)	TM4ES4 (1)	0.110 <i>0.243</i>
TM4ES4				
LEGISTRI LEGIST		Slave Profibus DP module Equipped with a 9-way SUB-D connector	TM4PDPS1	0.110 0.243
TM4PDPS1				

 $(1) \ Can \ be \ used \ as \ an \ Ethernet \ port \ or \ an \ autonomous \ switch \ depending \ on \ the \ controller \ model \ and \ configuration.$

Compatibility																				
Ethernet services of embedded Ethernet ports																				
	Eth	ernet	port	embe	dded	on M	241 0	ontro	llers			Ethernet ports embedded on TM4ES4 module (without modifying the firmware)							odule	
Configuration	EtherNet/IP Originator		Modbus TCP Client I/O Scanner	Modbus TCP Server	Slave Modbus TCP	OPC UA Server	FTP Server	Viewer Web	NGVL	Web system	DHCP Server	EtherNet/IP Adapter	Modbus TCP Server	Slave Modbus TCP	OPC UA Server	FTP Server	Viewer Web	NGVL	Web system	Switch function only
TM241C controllers + TM4ES4 module configured with EcoStruxure Machine Expert																				
TM241C24 controllers + TM4ES4 module not configured with EcoStruxure Machine Expert																				
TM241CE controllers + TM4ES4 module configured with EcoStruxure Machine Expert																				
TM241CE controllers + TM4ES4 module not configured with EcoStruxure Machine Expert																				
		Serv	ice off	ered																

Index

Modicon M241

Programmable Logic Controller for performancedemanding applications Product reference index

В	
BMXXCAUSBH018	11
_	
Т	
TCSXCNAMUM3P	11
TM4ES4	13
TM4PDPS1	13
TM241C24R	10
TM241C24T	10
TM241C24U	10
TM241C40R	10
TM241C40T	10
TM241C40U	10
TM241CE24R	10
TM241CE24T	10
TM241CE24U	10
TM241CE40R	10
TM241CE40T	10
TM241CE40U	10
TM241CEC24R	10
TM241CEC24T	10
TM241CEC24U	10
TMASD1	10
TMAT2PSET	11
TMAT4CSET	11
TMC4AI2	10
TMC4AQ2	10
TMC4HOIS01	10
TMC4PACK01	10
TMC4TI2	10





Learn more about our products at www.se.com

The information provided in this documentation contains general descriptions and/or technical characteristics of the performance of the products contained herein. This documentation is not intended as a substitute for and is not to be used for determining suitability or reliability of these products for specific user applications. It is the duty of any such user or integrator to perform the appropriate and complete risk analysis, evaluation and testing of the products with respect to the relevant specific application or use thereof. Neither Schneider Electric nor any of its affiliates or subsidiaries shall be responsible or liable for misuse of the information contained herein.

Design: Schneider Electric Photos: Schneider Electric

Schneider Electric Industries SAS

Head Office 35, rue Joseph Monier - CS 30323 F-92500 Rueil-Malmaison Cedex France

DIA3ED2140107EN October 2023 - V7.0