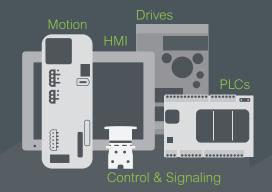
Catalog | August 2022




Introducing the Easy Series Essential automation & control products

When just enough is just right!



Easy Lexium 26

Servo drives and servo motors for simple machines



Life Is On



Contents

Easy Lexium 26

Easy Lexium™ 26 servo drives and BCH2 servo motors

	Presentation
	Introduction, applicationspage 2
	A user-oriented range of products page 3
	Presentation of Easy Lexium 26 servo drives page 4
	Presentation of BCH2 servo motorspage 5
_	Orachizettere
	Combinations
	Easy Lexium 26 servo drives and BCH2 servo motors page 6
	Easy Lexium 26 servo drives
	Description
	References and dimensions page 8
	Accessories and options:
	- Configuration tools page 9
	- Connection accessories page 10
	- Braking resistors (option)page 11
	- Additional EMC input filters page 12
	- Protection using fuses page 13
	BCH2 servo motors
	Description page 14
	References and dimensions page 15
	Accessories and options:
	- Holding brake controller (option)page 16
	- Motor power cordsets, connector kits page 17
	- Connection components page 18
	Index
	Reference index

Presentation

Easy Lexium 26

Easy Lexium[™] 26 servo drives and BCH2 servo motors Introduction, applications



Easy Lexium 26 servo drive + servo motor (example)



Material working application



Material handling application



Packaging application



Textile application





Introduction

The Easy Lexium[™] 26 range is defined by AC-servo drives Lexium 26 for combination with AC-servo motors BCH2 according to customer's application.

■ The Easy Lexium 26 range offers predefined combinations to suit the requirements of motion control applications and optimize the installation's performance.

The combinations of servo motors with servo drives are based on the power class: both the servo motor and servo drive have the same power class (1).
 The combination of each servo drive with its related servo motor is designed to cover a nominal power range from 0.05 kW/0.07 hp up to 4.5 kW/6.03 hp with 200..240 V mains supply voltage (1).

The Easy Lexium 26 servo drives have degree of protection IP 20.

■ BCH2 motors provide a nominal torque from 0.16 Nm to 28.6 Nm and a nominal speed from 1,000 to 3,000 rpm, depending on the model. They are suitable for a wide variety of applications due to the different levels of motor inertia offered.

Applications

- Material working (multi-axis machines, cutting machines, etc.)
- Material handling (conveying, palletizers, warehousing, etc.)
- Assembly line (clamping, etc.)
- Packaging
- Printing
- Winding and unwinding
- Textiles
- Machine tools
- Plastic and rubber

SoMove setup software: For commissioning and configuration

SoMove software is used for commissioning, parameter setting, diagnostics and maintenance.

- The drives can be configured:
- via their integrated HMI interface
- or using the SoMove setup software
- It can also be used for fast device replacement in existing machine installations.

■ SoMove setup software is used in just the same way as it is in other Schneider Electric drives, for configuring and optimizing control loops in automatic or manual mode using the Oscilloscope function and for maintenance of the Easy Lexium 26 drive.

■ It can be used with the USB/RJ45 connection cable TCSMCNAM3M002P (see our SoMove software catalog or on our website <u>www.schneider-electric.com</u>.

Multi-Loader tool

The Multi-Loader tool enables configurations to be copied from a PC or a servo drive and loaded onto another servo drive. The servo drives do not need to be powered up (see page 9).

Mounting and maintenance

Connecting the servo drives is simplified by identified plug-in connectors, which are easily accessed on the front panel of the drive (see Description page 8).

(1) See table of combinations page 6.



Multi-Loader tool
Description/References for

servo drives: page 8

Accessories for servo drives: page 9 Description/References for servo motors: page 14

Schneider Belectric

Easy Lexium 26

Easy Lexium[™] 26 servo drives and BCH2 servo motors A user-oriented range of products

Easy Lexium 26 range: specially designed for simple machines

A user-oriented range of products

Easy Lexium 26 servo drive and BCH2 servo motor combinations are specially designed for easy integration & commissioning in your machine. They provide the right level of performance for the majority of simple motion control machines.

Fit for purpose

Easy Lexium 26 servo drives have digital and analog I/O as standard.

The servo drives incorporate numerous functions, including auto-tuning, position/speed/torque control and position sequence mode.

The compact dimensions of Easy Lexium 26 servo drives mean they fit very easily into small spaces, thus reducing the size of the installation and the cost of the equipment.

Easy throughout the whole life cycle

- Easy to select and order thanks to the "just enough" number of references
- Easy to mount and wire up
- . Easy to set up and commission thanks to SoMove software
- Easy to tune due to easy, comfortable and auto-adaptive tuning function
- Easy to connect to our range of Easy Modicon M200/M100 logic controllers

Robustness

- Motor shafts have degree of protection IP 65 as standard
 - The motors can operate in temperatures from 20 to 40 °C/-4 to 104 °F

The drive printed circuit boards are coated for enhanced robustness in polluted . environments

Widely available everywhere

- Fast delivery through a large distribution network
- Fast access to information and support through the Partner Relationship Management tool and a dedicated network of engineers



Combinations:	Description/References for
page 6	servo drives: page 8

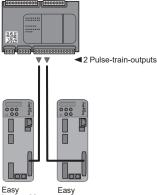
page

Presentation

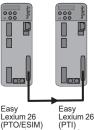
Easy Lexium 26

Easy Lexium[™] 26 servo drives and BCH2 servo motors

Easy Modicon M200 logic controller



Lexium 26 Lexium 26 (PTI input) (PTI input) Example of architecture with control by Easy Modicon M200 logic controller



(PTO/ESIM) (PTI) (output) (input)

Example of a Easy Lexium 26 drive controlling another Easy Lexium 26 drive

Presentation of Easy Lexium 26 servo drives

Easy Lexium 26 servo drives feature numerous functions enabling them to be used in a wide range of motion control applications.

Main functions of Easy Lexium 26 servo drives

• Automatic motor identification by the servo drive: the technical data related to the motor is provided from the motor to the drive via the encoder connection cable.

■ Filtering: Anti-vibration function for suppression of resonance frequencies in the power train connected with the moving mass of the application

- Monitoring functions:
- □ Status monitoring, I/O monitoring
- □ Log function to memorize alarm and warning messages (in the drive)
- Reset function for alarms and warnings

D Monitoring of drive variables related to motor control and closed loop control

Additional functions of Easy Lexium 26 servo drives

- Movement control with digital input interface directly in the servo drive:
- □ Relative or absolute positioning mode
- □ Velocity mode
- □ Torque control mode

□ Position sequence mode: a sequence of up to 32 movements, controlled by a digital input interface

Control via I/O interface

The Easy Lexium 26 servo drive is controlled with numerous digital and analog signals, accessible via the "CN1 IO" interface:

- □ 2 digital inputs for high-performance position capture
- □ 8 digital inputs
- □ 5 digital outputs
- □ 2 analog inputs
- □ 2 analog outputs

Drive functions activated by the commissioning software or directly by the $\ensuremath{\mathsf{HMI}}$ interface

Jog mode: Velocity movement

■ "Easy tuning" one-button tuning mode: this function is used to optimize application performance.

■ 2 additional tuning functions, which can be activated by the SoMove commissioning software or by the HMI interface:

□ "Comfort tuning" with predefined settings for different mechanical systems such as spindle axes (e.g. portal axes), transportation belts, vertical axes (e.g. cantilever axes)

□ "Auto-adaptive tuning"

Operating modes for the Easy Lexium 26 via the PTI interface

The movement of Easy Lexium 26 drives can be managed by a machine controller (Easy Modicon M200 logic controller) with pulse-train-input (PTO) interface or the ESIM (Encoder Simulator) interface from another (Easy Lexium 26) servo drive. The corresponding pulse-train-input (PTI) of the Easy Lexium 26 drive is then electrically connected to the CN1 I/O interface.

Easy Lexium 26

Easy Lexium[™] 26 servo drives and BCH2 servo motors



BCH2 servo motor with flying lead connection and terminal connectors



BCH2 servo motor with MIL connectors

Presentation of BCH2 servo motors

BCH2 motors are synchronous AC servo motors.

■ They are equipped as standard with a high-resolution (20-bit) single-turn absolute encoder, ideal for high-performance applications such as material working, machine tools, etc.

They are available in six flange sizes: 40 mm/1.57 in., 60 mm/2.36 in., 80 mm/3.15 in., 100 mm/3.94 in., 130 mm/5.12 in. and 180 mm/7.09 in.

- They are available with holding brake as an option.
- Depending on flange size, the BCH2 motors are supplied:
- □ with flying leads and terminal connectors
- □ or with MIL connectors

With the three types of motor inertia available, ranging from low to high inertia, the servo motors can be used in a very wide variety of applications:

Low inertia: power between 0.2 kW/0.27 hp and 2 kW/2.68 hp, suitable for textile and packaging applications.

Medium inertia: power between 0.05 kW/0.07 hp and 4.5 kW/6.03 hp, suitable for material working and machine tool applications.

■ High inertia: 0.75 kW/1.01 hp power, suitable for metal working and printing applications.

Holding brake

BCH2 servo motors can be equipped with an electromagnetic holding brake. A Do not use the holding brake as a dynamic brake for deceleration, as this will quickly damage the brake.

Integrated encoder

BCH2 servo motors are equipped with a 20-bit single-turn absolute encoder. This absolute encoder performs the following functions:

□ measures the servo motor speed via the associated Easy Lexium 26 servo drive (this information is used by the servo drive's position and speed controller)

□ sends data from the servo motor to the servo drive, which provides automatic identification of the motor when the servo drive starts

 \square measures the motor angular position with a precision of ± 2.6 arc minutes.

Combinations:	Description/References for	ACC
page 6	servo drives: page 8	pag

Con

Description/References for servo motors: page 14

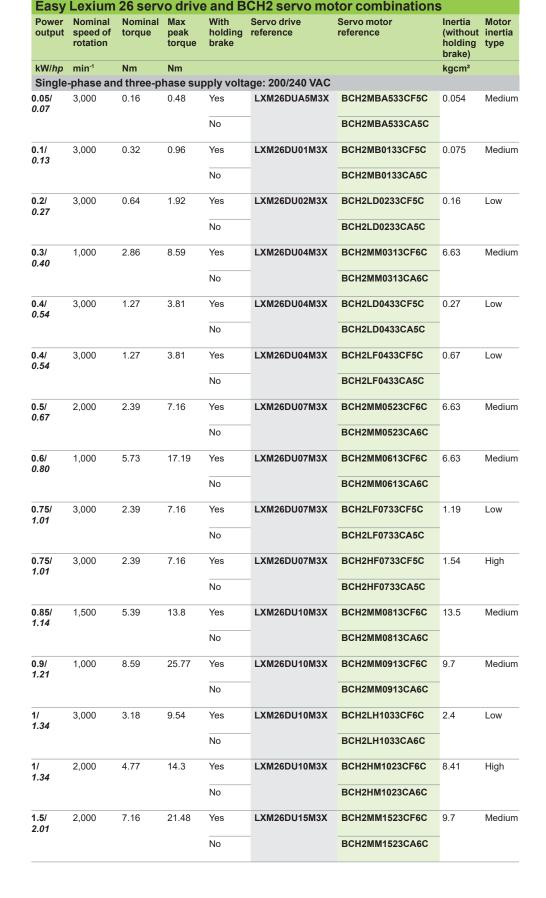
Combinations

Easy Lexium 26

Easy Lexium[™] 26 servo drives and BCH2 servo motors



Example of combination: - 1 Easy Lexium 26 servo drive (50 to 100 W) - 1 BCH2 servo motor with flying lead connection and 40 mm flange





Example of combination: - 1 Easy Lexium 26 servo drive (850 W to 1.5 kW) - 1 BCH2 servo motor with MIL connectors and 130 mm flange

Presentation: page 2

Description/References for servo drives: page 8

Accessories for servo drives: page 9 Description/References for servo motors: page 14

Schneider Electric

Easy Lexium [™] 26 servo drives and BCH2 servo motors



Example of combination: - 1 Easy Lexium 26 servo drive (2 kW) - 1 BCH2 servo motor with MIL connectors and 130 mm flange



Example of combination: - 1 Easy Lexium 26 servo drive (4.5 kW) - 1 BCH2 servo motor with MIL connector

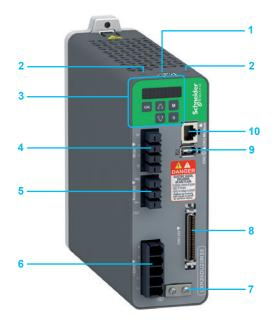
and 180 mm flange

	Nominal speed of rotation	Nominal torque	Max peak torque	With holding brake	Servo drive reference	Servo motor reference	Inertia (without holding brake)	
kW/hp	min ⁻¹	Nm	Nm				kgcm ²	
Three-	phase su	oply volta	ge: 200//	240 VAC				
2.0/ 2.68	3,000	6.37	19.11	Yes	LXM26DU20M3X	BCH2LH2033CF6C	4.26	Low
				No		BCH2LH2033CA6C		
2.0/ 2.68	2,000	9.55	28.65	Yes	LXM26DU20M3X	BCH2MM2023CF6C	13.5	Mediu
				No	-	BCH2MM2023CA6C		
2.0/ 2.68	2,000	9.55	28.65	Yes	LXM26DU20M3X	BCH2HR2023CF6C	34.68	High
				No	-	BCH2HR2023CA6C		
3.0/ 4.02	1,500	14.32	42.97	Yes	LXM26DU30M3X	BCH2MR3023CF6C	53.56	Medium
				No	-	BCH2MR3023CA6C		
3.0/ 4.02	2,000	19.1	57.29	Yes	LXM26DU30M3X	BCH2MR3013CF6C	53.56	Mediu
				No	-	BCH2MR3013CA6C		
3.5/ 4.69	2,000	16.7	50.3	Yes	LXM26DU45M3X	BCH2MR3523CF6C	53.56	Mediu
				No	_	BCH2MR3523CA6C		
4.5/ 6.03	1,500	26.65	71.62	Yes	LXM26DU45M3X	BCH2MR4513CF6C	73.32	Mediu
				No		BCH2MR4513CA6C		

Description, references, dimensions

Easy Lexium 26

Easy Lexium[™] 26 servo drives and BCH2 servo motors



Description

- On top of the drive:
- QR code for access to detailed technical data, wiring guide and installation guide
 Slot for application name plate

On the drive front:

- 3 HMI interface, 7-segment display, 5 buttons (OK, mode, set, value up, value down) and servo drive status LED
- 4 Removable terminal block (1), 4 terminals (PE, U, V, W) for motor connection (marked Motor)
- 5 Removable terminal block (1), 3 terminals (PBe, PBi, PA/+) for braking resistor connection (marked Resistor)
- 6 Removable terminal block (1), 5 terminals (R, S, T, L1, L2) for connecting the 220 V \sim power supply (marked \sim 220 V)
- 7 Protected earth connector (marked)
- 8 Input/output interface connector (marked CN1 I/O)
- 9 Connector for motor encoder: 20-bit single-turn absolute encoder (marked CN2 (E))
- 10 RJ45 connector for Modbus serial link (marked CNE Modbus)

(1) Removable spring terminals are supplied with each servo drive.

Example		L	Х	М	2	6	D	U	0	7	Μ	3	Х
Easy Lexiun	n 26 AC servo drive	L.	Х	М	2	6							
Interface	I/O interface						D						
Power	0.05 kW/0.07 hp							U	Α	5			
	0.1 kW/ <i>0.13 hp</i>							U	0	1			
	0.2 kW/0.27 hp							U	0	2			
	0.4 kW/0.54 hp						U	0	4				
	0.75 kW/1.01 hp						U	0	7				
	1 kW/1.34 hp							U	1	0			
	1.5 kW/2.01 hp							U	1	5			
	2 kW/2.68 hp							U	2	0			
	3 kW/4.02 hp						U	3	0				
	4.5 kW/6.03 hp							U	4	5			

Dimensions, weight								
	Servo drives LXM26DUeeM3X							
		DUA5, DU01, DU02, DU04, DU07	DU10, DU15	DU20	DU30, DU45			
Overal	dimensio	ns						
Width x Height	mm <i>in.</i>	55 x 150 2.17 x 5.91	55 x 150 2.17 x 5.91	62 x 170 2.44 x 6.69	117.4 x 234 4.62 x 9.21			
Depth	mm in.	146 5.75	177 6.97	191.6 7.54	193 7.60			
Weight	Weight							
kg / <i>lb</i>		1.000 / 2.190	1.200 / 2.630	1.700/3.720	3.200 / 7.010			

Presentation: page 2 Combinations: page 6

Accessories for servo drives: page 9 Description/References for servo motors: page 14

Presentation, references

Easy Lexium 26

Easy Lexium[™] 26 servo drives and BCH2 servo motors Configuration tools



SoMove setup software

SoMove setup software is used on Easy Lexium 26 servo drives in the same way as it is on other Schneider Electric drives and starters, to configure, adjust, debug, and maintain the drive.

A configuration can be transferred from a PC to the Easy Lexium 26 servo drive via the USB/RJ45 cordset TCSMCNAM3M002P (used between the PC and the Easy Lexium 26, on the CN3 interface).

SoMove setup software can be downloaded from our website www.schneider-electric.com. For presentation, description, and references, see catalogue SoMove software on our website www.schneider-electric.com.

Configuration with the SoMove setup software





Configuration of a Easy Lexium 26 in its packaging with the VW3A8121 Multi-Loader tool + VW3A8126 cordset





Reference		
Description	Reference	Weight kg/lb
USB/RJ45 cordset Used to connect a PC to the device (Easy Lexium 26): this cable is 2.5 m/8.20 ft long and has a USB connector (PC end) and an RJ45 connector (device end)	TCSMCNAM3M002P	-

Multi-Loader configuration tool

The Multi-Loader tool enables several configurations to be copied from a PC or a servo drive and loaded onto another servo drive.

The Easy Lexium 26 servo drives do not need to be powered up.

References		
Description	Reference	Weight kg/ <i>lb</i>
Multi-Loader configuration tool Supplied with: 1 cordset equipped with 2 RJ45 connectors 1 cordset equipped with one type A USB connector and one mini B USB connector 1 x 2 GB SD memory card 1 x female/female RJ 45 adapter 4 AA 1.5 V LR6 round batteries	VW3A8121	-
Cordset for Multi-Loader tool For connecting the Multi-Loader tool to the Easy Lexium 26 servo drive in its packaging. Equipped with: A non-locking RJ45 connector with special mechanical catch on the drive end and An RJ45 connector on the Multi-Loader end	VW3A8126	-

Presentation:	Combinations:	Description/References for	Description/References for	Accessories for servo motors:
page 2	page 6	servo drives: page 8	servo motors: page 14	page 16
		Schneider Electric		9



Connection accessories

For use with

Connectors Designation

Easy Lexium [™] 26 servo drives and BCH2 servo motors Connection accessories, accessories

PF 140838

VW3M1C12


- PF140847
 - n 1



I/O connector (sold in lots of 3)	Easy Lexium 26	Sub-D 50-pin connector for CN1 I/O interface	VW3M1C12	0.100/ 0.220
I/O terminal block module	Easy Lexium 26	Terminal block + Cordset (consisting of 2 Sub-D 50-pin connectors type VW3M1C12 and 0.5 m/1.640 ft. cable) for CN1 I/O interface connection	VW3M1C13	0.380/ 0.838
		for CN1 I/O interface		

Description

VW3M1C13







Servo drive with application name plate VW3M2501

I/O connection c	ordsets			
Description	Use	Length m/ <i>ft</i>	Reference	Weight kg/lb
Equipped with one SUB-D 50-pin connector for connection to the CN1 interface (drive end), and open end	This cable is dedicated to Schneider Electric PLCs, type Modicon M218/M221/M241/M200, for controlling Easy Lexium 26 servo drives with pulse-train-output (PTO) and pulse-train-input (PTI) signals.	1/ 3.28	VW3M1C10R10	0.100/ 0.220
(item 1)		2/ 6.56	VW3M1C10R20	0.200/ 0.441

3/ 9.84	VW3M1C10R30	0.300/ <i>0.661</i>

Accessories for servo motors:

page 16

Unit reference

Weight kg/lb

Accessories				
Description	Use	Dimensions mm / <i>in.</i>	Unit reference	Weight kg/ <i>lb</i>
Application name plate (sold in lots of 50)	This contains information about the servo drive. To be inserted in a dedicated slot on top of the servo drive	38.5 x 13/ 1.516 x 0.512	VW3M2501	0.100/ <i>0.220</i>

Presentation:	Combinations:	Description/References for	Description/References for
page 2	page 6	servo drives: page 8	servo motors: page 14

10

Presentation, references

Easy Lexium 26

Easy Lexium[™] 26 servo drives and BCH2 servo motors Options: braking resistors for servo drives

Presentation

Internal braking resistor

A braking resistor is built into the servo drive to absorb the braking energy. If the DC bus voltage in the servo drive exceeds a specified value, this braking resistor is activated. The restored energy is converted into heat by the braking resistor. It enables maximum transient braking torque.

External braking resistor

When the servo motor has to be braked frequently, an external braking resistor is required to dissipate the excess braking energy. In this case, the internal braking resistor must be deactivated.

Several external braking resistors can be connected in parallel. The servo drive monitors the power dissipated in the braking resistor.

The casing degree of protection is IP 65 for VW3A7601Ree to VW3A7607Ree braking resistors and IP 20 for VW3A77ee braking resistors.

The operating temperature around the unit can be between 0 and + $50^{\circ}C/+32$ and + $122^{\circ}F$. To optimize the size of the braking resistor, the DC buses on Easy Lexium 26 servo drives in the same installation can be connected in parallel.

Applications

Machines with high inertia, driving loads, and machines with fast cycles.

Refer	ences				
Extern	al braking resi	stor			
Ohmic value	Continuous power	Peak energy 230 V	Length of connection cable	Reference	Weight
Ω	w	Ws	m/ <i>ft</i>		kg/lb
10	400	13,300	0.75/ 2.46	VW3A7601R07	1.420/ <i>3.131</i>
			2/ 6.56	VW3A7601R20	1.470/ 3.241
			3/ 9.84	VW3A7601R30	1.620/ 3.571
10	956	-	-	VW3A7734	5.500/ 12.125
16	956	-	-	VW3A7733	4.000/ 8.818
27	100	3,800	0.75/ 2.46	VW3A7602R07	0.630/ 1.389
			2/ 6.56	VW3A7602R20	0.780/ 1.720
	200	7,400	0.75/ 2.46	VW3A7603R07	0.930/ 2.050
			3/ 9.84	VW3A7603R30	1.200/ 2.646
	400	18,100	0.75/ 2.46	VW3A7604R07	1.420/ 3.131
			2/ 6.56	VW3A7604R20	1.470/ 3.241
			3/ 9.84	VW3A7604R30	1.620/ <i>3.571</i>
72	200	9,600	0.75/ 2.46	VW3A7606R07	0.930/ <i>2.050</i>
			2/ 6.56	VW3A7606R20	1.080/ 2.381
			3/ 9.84	VW3A7606R30	1.200/ 2.646
	400	24,700	0.75/ 2.46	VW3A7607R07	1.420/ <i>3.131</i>
			2/ 6.56	VW3A7607R20	1.470/ 3.241
			3/ 9.84	VW3A7607R30	1.620/ 3.571

Note: The total continuous power dissipated in the external braking resistor(s) must be less than or equal to the nominal power of the Easy Lexium 26 servo drive.

FF1000
VW3A760•R••

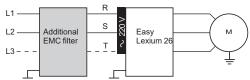


VW3A7734

Presentation, references

Easy Lexium 26

Easy Lexium[™] 26 servo drives and BCH2 servo motors Additional EMC input filters for servo drives



Easy Lexium 26 servo drive with additional EMC filter



PF140850

Easy Lexium 26 servo drive



Presentation

Easy Lexium 26 servo drives require external input filters to comply with the EMC standard for variable speed electrical power drive "products" IEC/EN 61800-3, edition 2, category C3 in environment 2, and to comply with the European directive on EMC (electromagnetic compatibility).

Applications

Additional EMC filters are mounted next to the device. They have tapped holes for mounting in an enclosure.

The maximum servo motor cable length conforming to IEC/EN 61800-3 category C3 (1) in environment 2 is 20 m/65.62 ft.

Use according to the type of line supply

Integrated or additional EMC filters can only be used on TN (neutral connection) or TT (neutral to ground) systems.

Easy Lexium 26 servo drives cannot be used on IT (impedance grounded or isolated neutral) systems. Standard IEC/EN 61800-3, appendix D2.1, states that on IT systems, filters can cause permanent insulation monitors to operate in a random manner.

If a machine has to be installed on an IT system, an isolation transformer must be inserted in order to recreate a TT system on the secondary side.

References			
Additional EMC input filters			
For servo drives (max. nominal power) Combination	Line current (A)	Reference	Weight kg/ <i>lb</i>
Single-phase supply voltage			
50 W to 750 W servo drives 1 x EMC filter and a single Easy Lexium 26 servo drive	9	VW3A4420	0.600/ 1.323
1 kW and 1.5 kW servo drives 1 x EMC filter and a single Easy Lexium 26 servo drive	16	VW3A4421	0.775/ 1.709
Three-phase supply voltage			
50 W to 1.5 kW, 2kW and 3kW servo drives 1 x EMC filter and a single Easy Lexium 26 servo drive	15	VW3A4422	0.900/ 1.984
4.5 kW servo drives 1 x EMC filter and a single Easy Lexium 26 servo drive	25	VW3A4423	1.350/ 2.976

(1) Standard IEC/EN 61800-3: EMC immunity and conducted and radiated EMC emissions: - Category C3 in environment 2: industrial premises.

Presentation:	Combinations:	Description/References for	Description/References for	Accessories for servo motors:
page 2	page 6	servo drives: page 8	servo motors: page 14	page 16

Combinations

Easy Lexium 26

Easy Lexium[™] 26 servo drives and BCH2 servo motors Motor starters

Protection using fuses



GV2P

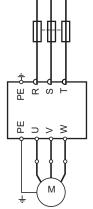
+







LXM26DU••M3X



LXM26 servo drive, BCH2 servo motor with fuse protection

Applications

The combinations listed below can be used to create a complete motor starter unit comprising a circuit-breaker, a contactor and a Easy Lexium 26 servo drive.

The circuit-breaker provides protection against accidental short-circuits, disconnection and, if necessary, isolation.

The contactor activates and manages any safety functions, as well as isolating the servo motor on stopping.

The servo drive controls the servo motor, provides protection against short-circuits between the servo drive and the servo motor and protects the motor cable against overloads. Overload protection is provided by the servo drive's motor thermal protection.

Servo drive			Circuit-brea	ker	Contactor
Reference	Nominal power (kW/ <i>hp</i>)	Mains number of phases	Reference	Reference Rating (A)	
Circuit-breaker	s for single	drive installa	tion accord	ing to IEC	60364-5-52
Mains supply vol	tage: 2002	40 V \sim 50/60Hz			
LXM26DUA5M3X	0.05/0.07	1 or 3 phases	GV2P14	10	LC1K0610.
LXM26DU01M3X	0.1/0.13	1 or 3 phases	GV2P14	10	LC1K0610.
LXM26DUA5M3X	0.2/0.27	1 or 3 phases	GV2P14	10	LC1K0610.
LXM26DU04M3X	0.4/0.54	1 or 3 phases	GV2P14	10	LC1K09ee
LXM26DU07M3X	0.75/1.01	1 or 3 phases	GV2P14	10	LC1K09ee
LXM26DU10M3X	1/1.34	1 or 3 phases	GV2P14	10	LC1K1200
LXM26DU15M3X	1.5/2.01	1 or 3 phases	GV2P16	14	LC1D18.
LXM26DU20M3X	2/2.68	3 phases	GV2P20	18	LC1D32.
LXM26DU30M3X	3/4.02	3 phases	GV2P20	18	LC1D32.
LXM26DU45M3X	4.5/6.03	3 phases	GV2P21	23	LC1D65ee

(1) Composition of the contactors:

LC1 K06: 3 poles + 1 N/O auxiliary contact LC1 Dee: 3 poles + 1 N/O auxiliary contact + 1 N/C auxiliary contact Please refer to the "Control and protection components" catalog.

(2) Replace •• with the control circuit voltage code given in the table below:

	Volts \sim	220	230	240	
LC1K	50/60 Hz	M7	P7	U7	
	Volts \sim	220/230	230	230/240	
LC1D	50 Hz	M5	P5	U5	
	60 Hz	M6	-	U6	
	50/60 Hz	M7	P7	U7	

For other available voltages between 24 V and 660 V, or a DC control circuit, please contact our Customer Care Center.


Protection using class J fuses (UL certification)								
Servo drive		Fuse to be placed						
Reference	Nominal power (kW/hp)	upstream (A)						
Mains supply voltage: 20	00240 V \sim 50/60Hz							
LXM26DUA5M3X	0.05/0.07	5						
LXM26DU01M3X	0.1/0.13	5						
LXM26DU02M3X	0.2/0.27	5						
LXM26DU04M3X	0.4/0.54	20						
LXM26DU07M3X	0.75/1.01	20						
LXM26DU10M3X	1/1.34	25						
LXM26DU15M3X	1.5/2.01	40						
LXM26DU20M3X	2/2.68	60						
LXM26DU30M3X	3/4.02	80						
LXM26DU45M3X	4.5/6.03	160						

Presentation: Combinations: Description/References for Description/References for Accessories for servo motors: servo drives: page 8 page 2 servo motors: page 14 page 6 page 16

Description

Easy Lexium 26

Easy Lexium[™] 26 servo drives and BCH2 servo motors

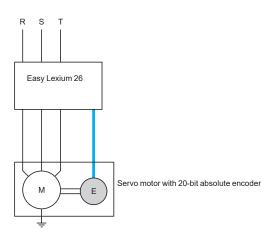


BCH2 servo motors

BCH2 servo motors, with a 3-phase stator and a rotor with rare earth permanent magnets, consist of:

- 1 A connector for the power cable
- 2 A connector for the encoder cable
- 3 Casing with RAL 9005 opaque black paint coating
- 4 A keyed shaft end with oil seal
- 5 4-point axial mounting flange (flange is mechanically compatible with Asian style servo motors)

Cables and connectors to be ordered separately, for connection to Easy Lexium 26 servo drives. Schneider Electric has taken particular care over the compatibility of BCH2 servo motors and Easy Lexium 26 servo drives. This compatibility is only possible when using cables and connectors sold by Schneider Electric (see page 17).



Integrated encoder in BCH2 servo motors

The standard measurement device for motor position and motor velocity is a 20-bit single-turn absolute encoder integrated in BCH2 servo motors. This measurement device is particularly suited to the Easy Lexium 26 range of servo drives. Use of this interface enables:

Automatic identification of BCH2 servo motor data by the servo drive

 Automatic initialization of the servo drive control loops, thus simplifying installation and drive commissionning at the machine

Schneider Belectric

References, dimensions

Easy Lexium [™] 26 servo drives and BCH2 servo motors

References															
	otor, make up the reference a	s follows:													
Brushless servo motor		В	C	;	н	2	٠	•	••	•	•	С	•	•	С
nertia	Low inertia						L								
	Medium inertia						М								
	High inertia						н								
-lange size	40 mm (<i>1.58 in</i> .)							В							
	60 mm (2.36 in.)							D							
	80 mm (3.15 in.)														
	100 mm (3.94 in.)														
	130 mm (<i>5.12 in.</i>)							М							
	180 mm (7. <i>08 in</i> .)							R							
Rated output	50 W (0.067 hp)								A5						
	100 W (0.13 hp)								01						
	200 W (0.26 hp)														
	300 W (0.41 hp)														
	400 W (0.53 hp)								04						
	500 W (0.67 hp)								05						
	600 W (0.80 hp)								06						
	750 W (1.00 hp)								07						
	850 W (1.13 hp)								08						
	1 kW (1.34 hp)								10						
	1.5 kW (2.01 hp)								15						
	2 kW (2.68 hp)								20						
	3 kW (4.02 hp)								30						
	3.5 kW (4.69 hp)								35						
	4.5 kW (6.03 hp)								45						
Power supply \sim 220 V	1000/1500 rpm									1					
Vinding type	2000 rpm									2					
	3000 rpm									3					
Shaft end	Keyed shaft (shaft & housing	IP 65)									3				
ncoder	High resolution single-turn at	osolute encod	der, 20-	bit re	solutio	n						С			
lolding brake	Without brake												Α		
-	With brake (option)									F					
Connections	Free leads with connectors (I	BCH2•B/•D/	•F mot	ors o	ıly)									5	
	MIL connectors (BCH2eH/eN													6	

Dimensions and weight

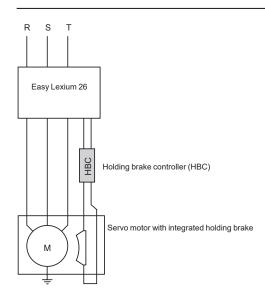
				Dimensions (overa	all)			Weight	t		
Servo motor	Pn	Flang	ge	Servo motor without brake Servo motor with brake without				withou	t brake	with br	ake
				Width x Height x De	oth (W x H x D) Width x Height x Depth (W x H x I						
	W	mm	in.	mm	in.	mm	in.	kg	lb	kg	lb
BCH2MBA533ee5C	50	40	1.57	40 x 58.5 x 82	1.57 x 2.30 x 3.23	40 x 58.5 x 112	1.57 x 2.30 x 4.41	0.400	0.880	0.600	1.320
BCH2MB0133ee5C	100	40	1.57	40 x 58.5 x 100	1.57 x 2.30 x 3.94	40 x 58.5 x 130	1.57 x 2.30 x 5.12	0.560	1.230	0.770	1.700
BCH2LD0233ee5C	200	60	2.36	60 x 78.5 x 104	2.36 x 3.09 x 4.09	60 x 78.5 x 140	2.36 x 3.09 x 5.51	1.020	2.250	1.500	3.310
BCH2LD0433ee5C	400	60	2.36	60 x 78.5 x 129	2.36 x 3.09 x 5.08	60 x 78.5 x 165	2.36 x 3.09 x 6.50	1.450	3.200	2.000	4.410
BCH2LF0433ee5C	400	80	3.15	80 x 98.5 x 112	3.15 x 3.88 x 4.41	80 x 98.5 x 152	3.15 x 3.88 x 4.41	2.000	4.410	2.800	6.170
BCH2HF0733ee5C	750	80	3.15	80 x 98.5 x 138	3.15 x 3.88 x 5.43	80 x 98.5 x 178	3.15 x 3.88 x 7.01	2.900	6.390	3.700	8.160
BCH2LF0733ee5C	750	80	3.15	80 x 98.5 x 138	3.15 x 3.88 x 5.43	80 x 98.5 x 178	3.15 x 3.88 x 7.01	2.800	6.170	3.600	7.940
BCH2LH1033ee6C	1000	100	3.94	100 x 145.6 x 153.5	3.94 x 5.73 x 6.04	100 x 145.6 x 180.5	3.94 x 5.73 x 7.11	4.600	10.140	5.100	11.240
BCH2LH2033ee6C	2000	100	3.94	100 x 145.6 x 198.5	3.94 x 5.73 x 7.81	100 x 145.6 x 225.5	3.94 x 5.73 x 8.88	6.700	14.770	7.200	15.870
BCH2MM0313ee6C	300	130	5.12	130 x 175.6 x 147	5.12 x 6.91 x 5.79	130 x 175.6 x 183	5.12 x 6.91 x 7.20	7.000	15.430	8.200	18.080
BCH2MM0523ee6C	500	130	5.12	130 x 175.6 x 147	5.12 x 6.91 x 5.79	130 x 175.6 x 183	5.12 x 6.91 x 7.20	7.000	15.430	8.200	18.080
BCH2HM1023ee6C	1000	130	5.12	130 x 175.6 x 147	5.12 x 6.91 x 5.79	130 x 175.6 x 183	5.12 x 6.91 x 7.20	7.000	15.430	8.200	18.080
BCH2MM081306C	850	130	5.12	130 x 175.6 x 187	5.12 x 6.91 x 7.36	130 x 175.6 x 216	5.12 x 6.91 x 8.50	9.600	21.160	10.900	24.030
BCH2MM0913ee6C	900	130	5.12	130 x 175.6 x 163	5.12 x 6.91 x 6.42	130 x 175.6 x 198	5.12 x 6.91 x 7.80	7.600	16.760	8.800	19.400
BCH2MM1523ee6C	1500	130	5.12	130 x 175.6 x 167	5.12 x 6.91 x 6.57	130 x 175.6 x 202	5.12 x 6.91 x 7.95	7.600	16.760	8.800	19.400
BCH2MM2023ee6C	2000	130	5.12	130 x 175.6 x 187	5.12 x 6.91 x 7.36	130 x 175.6 x 216	5.12 x 6.91 x 8.50	9.700	21.380	11.000	24.250
BCH2HR2023ee6C	2000	180	7.09	180 x 245.1 x 169	7.09 x 9.65 x 6.65	180 x 245.1 x 203	7.09 x 9.65 x 7.99	13.000	28.660	18.000	39.680
BCH2MR3013ee6C	3000	180	7.09	180 x 245.1 x 202	7.09 x 9.65 x 7.95	180 x 245.1 x 235	7.09 x 9.65 x 9.25	18.500	40.790	23.000	50.710
BCH2MR3023ee6C	3000	180	7.09	180 x 245.1 x 202	7.09 x 9.65 x 7.95	180 x 245.1 x 235	7.09 x 9.65 x 9.25	18.500	40.790	23.000	50.710
BCH2MR3523ee6C	3500	180	7.09	180 x 245.1 x 202	7.09 x 9.65 x 7.95	180 x 245.1 x 235	7.09 x 9.65 x 9.25	18.500	40.790	23.000	50.710
BCH2MR4513ee6C	4500	180	7.09	180 x 245.1 x 235	7.09 x 9.65 x 9.25	180 x 245.1 x 279	7.09 x 9.65 x 10.98	23.640	52.120	28.000	61.730

Presentation:	Combinations:	Description/References for	Accessories for servo drives:	Accessories for servo motors:
page 2	page 6	servo drives: page 8	page 9	page 16

Presentation, references

Easy Lexium 26

Easy Lexium[™] 26 servo drives and BCH2 servo motors Option: holding brake controller



Holding brake controller Presentation

If a servo motor has a holding brake, it is necessary to provide an appropriate control logic (HBC, Holding Brake Controller), which releases the brake when power is supplied to the servo motor and immobilizes the servo motor shaft when it is stationary. The holding brake controller amplifies the braking control signal (Digital output) transmitted by the Easy Lexium 26 servo drive, so that the brake is deactivated quickly. It then reduces this control signal so as to decrease the power dissipated by the holding brake.



VW3M3103

References			
Description	Description	Reference	Weight kg/lb
Holding brake controller	24 V power supply Max. power 0.05 kW/0.07 hp IP 20, for mounting on 55 mm/2.17 in. ℃r rail	VW3M3103	0.600/ 1.323

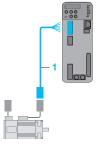
Presentation:	Combinations:	Description/References for	Accessories for servo drives:	Description/References for
page 2	page 6	servo drives: page 8	page 9	servo motors: page 14



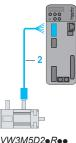
Easy Lexium [™] 26 servo drives and BCH2 servo motors

Connection components:

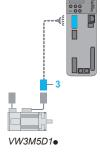
Motor power cordsets, Connector kits

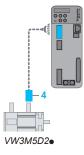


VW3M5D1•R••



VW3M5D2●R●● VW3M5D4●R●● VW3M5D6●R●●





Connection compon	ents for BC	H2 servo motors	i		
Power cable type					
Connector	AWG	mm²	Length m/ <i>ft</i>	Reference	Weight kg/ <i>lb</i>
Shielded power cordsets	for BCH2 moto	ors without brake			
Equipped with one quick connector (servo motor end), and open end (servo drive		4 x 1	1.5/ 4.92	VW3M5D1AR15	0.200 0.441
end) (item 1)			3/ 9.84	VW3M5D1AR30	0.300 0.661
			5/ 16.40	VW3M5D1AR50	0.450/ 0.992
Equipped with one MIL connector (servo motor end), and open end (servo drive	AWG16	4 x 1.5	3/ 9.84	VW3M5D2AR30	0.450/ 0.992
end) (item 2)			5/ 16.40	VW3M5D2AR50	0.700/ 1.543
	AWG12	4 x 4	3/ 9.84	VW3M5D4AR30	0.750/ 1.653
			5/ 16.40	VW3M5D4AR50	1.250/ 2.756
	AWG10	4 x 6	3/ 9.84	VW3M5D6AR30	2.100/ 4.630
			5/ 16.40	VW3M5D6AR50	3.400 7.496
Shielded power cordsets	for BCH2 moto	ors with brake			
Equipped with one quick connector (servo motor end), and open end (servo drive end)	AWG18	(4 x 1) + (2 x 1)	3/ 9.84	VW3M5D1FR30	0.300 0.661
(item 1)			5/ 16.40	VW3M5D1FR50	0.450 0.992
Equipped with one MIL connector (servo motor end), and a free lead (servo drive	AWG16	(4 x 1.5) + (2 x 1)	3/ 9.84	VW3M5D2FR30	0.650 1.433
(item 2)			5/ 16.40	VW3M5D2FR50	0.900 1.984
	AWG12	(4 x 4) + (2 x 1.5)	3/ 9.84	VW3M5D4FR30	0.950 2.094
			5/ 16.40	VW3M5D4FR50	1.450 3.197
	AWG10	(4 x 6) + (2 x 1.5)	3/ 9.84	VW3M5D6FR30	3.000 6.614
			5/ 16.40	VW3M5D6FR50	5.000 11.023
Motor power connector ki	its				
Description	For use with			Unit reference	Weight kg/ <i>lb</i>
Motor power connector kits	BCH2•B/•D/•F	motors (flange size: 40/6	0/80 mm)	VW3M5D1A	0.150/

			kg/lb
Motor power connector kits (sold in lots of 3) (item 3)	BCH2eB/eD/eF motors (flange size: 40/60/80 mm) with flying lead connection, without brake	VW3M5D1A	0.150/ <i>0.331</i>
`	BCH2●B/●D/●F motors (flange size: 40/60/80 mm) with flying lead connection, with brake	VW3M5D1F	0.150/ <i>0.331</i>
Power MIL connector kits (item 4)	BCH2•H/•M motors (flange size: 100/130 mm) with or without brake	VW3M5D2A	0.300/ <i>0.661</i>
	BCH2eR motors (flange size: 180 mm, from 2.0 kW to 4.5 kW) with or without brake	VW3M5D2B	0.300/ <i>0.661</i>

Presentation: page 2 Description/References for servo drives: page 8 Description/References for servo motors: page 14 Combinations: page 6 Accessories for servo drives: page 9

Easy Lexium 26

Easy Lexium[™] 26 servo drives and BCH2 servo motors

Composition

Length Reference

VW3M8D1AR15

VW3M8D1AR30

VW3M8D1AR50

VW3M8D2AR30

VW3M8D2AR50

VW3M8D1A

Weight

kg/lb

0.500/

1.102

1.000/

2.205

1.200/

2.646

1.300/

2.866

1.500/

3.307

0.150/

0.331

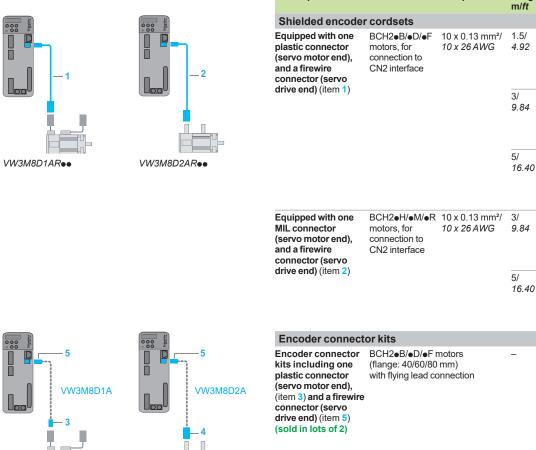
Connection components:

Description

Shielded encoder cordsets, Encoder connector kits

Connection components for BCH2 servo motors

For use with



	5
	VW3M8D1A
	— 3
DOUD	C - EC with

BCH2eeeeCe5C with single-turn encoder

В si

CH2eeeCe6C with	
ingle-turn encoder	

Encoder connector kits including one MIL connector (servo motor end), (item 4) and a firewire connector (servo drive end) (item 5) (sold in lots of 2)	BCH2●H/●M/●R motors (flange: 100/130/180 mm) with MIL connector	_	VW3M8D2A	0.150/ 0.331
---	---	---	----------	-----------------

Presen page 2	 ombinations: age 6	Description/References for servo drives: page 8	Accessories for servo drives: page 9	Description/References for servo motors: page 14
18	S	chneider Gelectric		

Selection

Easy Lexium [™] 26 servo drives and BCH2 servo motors

Connection components:

Motor connector kits, encoder connector kits

Selection of motor connect Motor		Notor power cable connector kit		Motor power cable		Encoder cable
	Without brake	With brake	connector kit	Without brake	With brake	
BCH2MBA53••5C BCH2MB0133••5C BCH2LD0233••5C BCH2LD0433••5C BCH2LF0433••5C BCH2LF0733••5C BCH2LF0733••5C	VW3M5D1A	VW3M5D1F	VW3M8D1A	VW3M5D1AR15 VW3M5D1AR30 VW3M5D1AR50	VW3M5D1FR30 VW3M5D1FR50	VW3M8D1AR15 VW3M8D1AR30 VW3M8D1AR50
BCH2LH1033••6C BCH2LH2033••6C BCH2MM0813••6C BCH2MM0313••6C BCH2MM0523••6C BCH2MM0613••6C BCH2HM1023••6C BCH2MM0913••6C BCH2MM1523••6C BCH2MM1523••6C	- - - - - - - -	VW3M5D2A	VW3M8D2A	VW3M5D2AR30 VW3M5D2AR50	VW3M5D2FR30 VW3M5D2FR50	VW3M8D2AR30 VW3M8D2AR50
BCH2HR2023••6C BCH2MR3013••6C BCH2MR3023••6C BCH2MR3523••6C BCH2MR4513••6C	VW3M5D2B	VW3M5D2B	VW3M8D2A	VW3M5D4AR30 VW3M5D4AR50 VW3M5D6AR30 VW3M5D6AR50	VW3M5D4FR30 VW3M5D4FR50 VW3M5D6FR30 VW3M5D6FR50	VW3M8D2AR30 VW3M8D2AR50

Presentation:	Combinations:	Description/References for	Accessories for servo drives:	Description/References for
page 2	page 6	servo drives: page 8	page 9	servo motors: page 14

Index

в

Easy Lexium 26

Easy Lexium[™] 26 servo drives and BCH2 servo motors

Product reference index

В		LXM26DU10M3X
BCH2HF0733CA5C	6	LXM26DU15M3X
BCH2HF0733CF5C	6	LXM26DU20M3X
BCH2HM1023CA6C	6	LXM26DU30M3X
BCH2HM1023CF6C	6	LXM26DU45M3X
BCH2HR2023CA6C	7	LXM26DUA5M3X
BCH2HR2023CF6C	7	TCSMCNAM3M00
BCH2LD0233CA5C	6	
BCH2LD0233CF5C	6	v
BCH2LD0433CA5C	6	VW3A4420
BCH2LD0433CF5C	6	VW3A4421
BCH2LF0433CA5C	6	VW3A4422
BCH2LF0433CF5C	6	VW3A4423
BCH2LF0733CA5C	6	VW3A7601R07
BCH2LF0733CF5C	6	VW3A7601R20
BCH2LH1033CA6C	6	VW3A7601R30
BCH2LH1033CF6C	6	VW3A7602R07
BCH2LH2033CA6C	7	VW3A7602R20
BCH2LH2033CF6C	7	VW3A7603R07
BCH2MB0133CA5C	6	VW3A7603R30
BCH2MB0133CF5C	6	VW3A7604R07
BCH2MBA533CA5C	6	VW3A7604R20
BCH2MBA533CF5C	6	VW3A7604R30
BCH2MM0313CA6C	6	VW3A7606R07
BCH2MM0313CF6C	6	VW3A7606R20
BCH2MM0523CA6C	6	VW3A7606R30
BCH2MM0523CF6C	6	VW3A7607R07
BCH2MM0613CA6C	6	VW3A7607R20
BCH2MM0613CF6C	6	VW3A7607R30
BCH2MM0813CA6C	6	VW3A7733
BCH2MM0813CF6C	6	VW3A7734
BCH2MM0913CA6C	6	VW3A8121
BCH2MM0913CF6C	6	VW3A8126
BCH2MM1523CA6C	6	VW3M1C10R10
BCH2MM1523CF6C	6	VW3M1C10R20
BCH2MM2023CA6C	7	VW3M1C10R30
BCH2MM2023CF6C	7	VW3M1C12
BCH2MR3013CA6C	7	VW3M1C13
BCH2MR3013CF6C	7	VW3M5D1A
BCH2MR3023CA6C	7	VW3M5D1AR15
BCH2MR3023CF6C	7	VW3M5D1AR30
BCH2MR3523CA6C	7	VW3M5D1AR50
BCH2MR3523CF6C	7	VW3M5D1F
BCH2MR4513CA6C	7	VW3M5D1FR30
BCH2MR4513CF6C	7	VW3M5D1FR50
L		VW3M5D2A
LXM26DU01M3X	6	VW3M5D2AR30
LXM26DU02M3X	6	VW3M5D2AR50
LXM26DU04M3X	6	
	6	
EXWIDOD WIJA	0	

	Ũ	
M26DU20M3X	7	VV
M26DU30M3X	7	vv
M26DU45M3X	7	vv
M26DUA5M3X	6	vv
SMCNAM3M002P	9	vv
		vv
		vv
/3A4420	12	vv
/3A4421	12	vv
/3A4422	12	vv
/3A4423	12	vv
/3A7601R07	11	vv
/3A7601R20	11	vv
/3A7601R30	11	vv
/3A7602R07	11	vv
/3A7602R20	11	vv
/3A7603R07	11	vv
/3A7603R30	11	vv
/3A7604R07	11	vv
/3A7604R20	11	
/3A7604R30	11	
/3A7606R07	11	
/3A7606R20	11	
/3A7606R30	11	
/3A7607R07	11	
/3A7607R20	11	
/3A7607R30	11	
/3A7733	11	
/3A7734	11	
/3A8121	9	
/3A8126	9	
/3M1C10R10	10	
/3M1C10R20	10	
/3M1C10R30	10	
/3M1C12	10	
/3M1C13	10	
/3M5D1A	17	
/3M5D1AR15	17	
/3M5D1AR30	17	
/3M5D1AR50	17	
/3M5D1F	17	
/3M5D1FR30	17	
/3M5D1FR50	17	
/3M5D2A	17	
/3M5D2AR30	17	
/3M5D2AR50	17	

LXM26DU10M3X

6

6

VW3M5D2C VW3M5D2FR30	17 17 17
VW3M5D2FR30	
	17
VW3M5D2FR50	
VW3M5D4AR30	17
VW3M5D4AR50	17
VW3M5D4FR30	17
VW3M5D4FR50	17
VW3M5D6AR30	17
VW3M5D6AR50	17
VW3M5D6FR30	17
VW3M5D6FR50	17
VW3M8D1A	18
VW3M8D1AR15	18
VW3M8D1AR30	18
VW3M8D1AR50	18
VW3M8D2A	18
VW3M8D2AR30	18
VW3M8D2AR50	18
VW3M2501	10
VW3M3103	16

Life Is On Schneider



Learn more about our products at <u>www.se.com</u>

The information provided in this documentation contains general descriptions and/or technical characteristics of the performance of the products contained herein. This documentation is not intended as a substitute for and is not to be used for determining suitability or reliability of these products for specific user applications. It is the duty of any such user or integrator to perform the appropriate and complete risk analysis, evaluation and testing of the products with respect to the relevant specific application or use thereof. Neither Schneider Electric nor any of its affiliates or subsidiaries shall be responsible or liable for misuse of the information contained herein.

Design: Schneider Electric Photos: Schneider Electric

Schneider Electric Industries SAS Head Office 35, rue Joseph Monier - CS 30323 F-92500 Rueil-Malmaison Cedex France

DIA7ED2141002EN August 2022 - V5.0